





Smalterie Metallurgiche Emiliane Guastalla

Distinctive domestic appliances developed in collaboration with leading architects of the world.

Products that express "Made in Italy" by perfectly combining design, performance, and attention to detail.

Smeg. Technology with style.

Index

18 Cookers & cooking accessories

84 Microwaves 88 Hoods

106 Refrigeration






148 Dishwashers

160 Laundry

172 Glossary















1948	Vittorio Bertazzoni Sr founds Smeg (Smalterie Metallurgiche Emiliane Guastalla) in Guastalla, near Reggio Emilia in Italy.	1977	Franco Maria Ricci, one of Italy's most illustrious publishers and graphic designers, creates the Smeg logo which incorporates references to the burners of a gas hob and the round knobs of an oven. Smeg also begins its sponsorship of legendary Ferrari driver	2008	Smeg celebrates its 60th anniversary and presents products designed alongside Marc Newson, which leads to winning the Wallpaper Design Award the following ye
1955	Production of cookers begins, reaching its peak with the presentation of the first Smeg brand cooker, Elisabeth, in 1956.	1985	Instinctively and incisively understanding new consumer requirements for more elegant products, the company begins working with architect Guido Canali to create ovens and hobs.	2012	The first denim-covered fridge, created in collaboration with Italia Independent, is release followed the next year the Smeg500, a fridge which looks like a Fiat 500 car.
1963	The company presents Leda, the first Smeg branded washing machine, thanks to an increase in production capacity to include laundry appliances.	1991	Smeg's collaboration with important designers continues, with the company offering ovens and hobs designed by architect Mario Bellini.	2014	The 50s Style small appliances line, created together with the deepdesign® studio, makes its début and immediately wins over both customers and crit Smeg wins the Good Design award once again, as well as the if Design Award and Red Dot Design Award.
1970	Niagara is released, the world's first 14-place setting dishwasher, meeting modern requirements for large wash capacities.	1995	The company begins working with architect Renzo Piano, a collaboration which will lead to the production of hobs, ovens, fridges and the Smeg home garden.	2017	Professional style Portofii cookers with triple-fan cavities are added to the range. A concession in world famous luxury departme store, Harrods, and a flagship Smeg store ope in the heart of London
1971	Production of built-in appliances such as ovens and hobs begins; these products will become part of the defining elements of	1997	The FAB range of fridges is created, a product line destined to become an international style icon and status symbol.	2019	The Vitality System and Smeg Connect are introduced to the range. Smeg collaborate with Disney to create Mickey Mouse special edition

FAB.

Smeg's success.

HISTORY

Smeg has been producing domestic appliances with the finest Italian design for more than 70 years, with a particular focus on aesthetics, ergonomics and functionality. Today Smeg, originally an acronym for Smalterie Metallurgiche Emiliane Guastalla indicating its initial activities in enamel work and metallurgy, has reached its third generation of entrepreneurs and represents an international group with direct subsidiaries and distributors in all five continents.

Smeg believes that objects of daily use should not only fill an environment; they should create an atmosphere. This sensitivity, which has inspired the collaboration with great architects and designers of our time, is the perfect expression of Made in Italy which combines art and industrial expertise in everyday objects.



CO-ORDINATING COLLECTION

Style, for Smeg, is a distinct concept: the way a product communicates with its surroundings and enables users to interact with it. Every aesthetic design family offers a choice of different coordinating products. Aesthetic lines are presented in a wide range of appliances and can be coordinated throughout the kitchen to create a powerful style statement.

·



50'S RETRO STYLE & VICTORIA

Smeg 50's Retro Style products embody the glamour and rounded forms of the 1950's and have become real cult objects. They provide a nostalgic atmosphere, where time seems to stop, and passion for good food can be seen through the utmost attention to detail.



CLASSIC

Smeg Classic designed appliances are made up of a series of iconic and elegant domestic appliances that are finished in smart Stainless Steel. Ranges like Opera perfectly compliment this design style offering a timeless look with a contemporary feel.



PORTOFINO

Inspired by the colours of the Ligurian coast,
Portofino appliances are light and vibrant,
harmoniously combining the lightness and
brightness of Mediterranean hues with the
raw strength of stainless steel.

SMEG PRODUCTS

Smeg products, the perfect combination of refined aesthetics and technological reliability, have transformed simple kitchen appliances into designer furnishings, undisputed examples of the finest Italian design. A range of fully coordinated domestic appliances with unmistakeably refined aesthetics and a well-defined identity of its own.

COOKERS

Inspired by professional cookers used by the world's greatest chefs, Smeg offers genuine design icons where style and elegance go hand in hand with extreme versatility and outstanding performance. With five unique design styles and an array of sizes to choose from, there is a Smeg cooker for everyone.

18



OKERS

Cookers refined elegance



OPERA

State-of-the-art technology combined with a rigorous approach to aesthetics and top quality materials are the guiding principles behind the design of Smeg cookers, making the company name famous worldwide.







VICTORIA



SYMPHONY

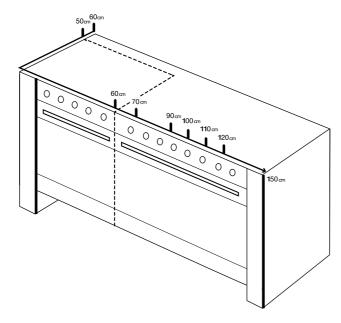


CONCERT

VERSATILITY

an ample range

Available in a number of different dimensions from 60cm wide to 150cm, Smeg cookers satisfy every space



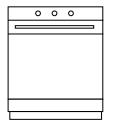
The range includes cookers with

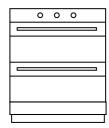
diverse capacities, from the smallest

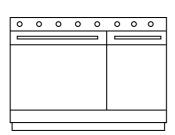
33 litre capacity to an ample 115

litres. Single, double (horizontal or vertical) and triple ovens are available with the choice of gas,

ceramic or induction hob







SINGLE OVEN

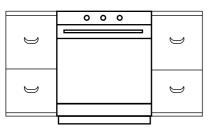
DOUBLE OVEN

SIDE BY SIDE OVENS

Side opening doors

Some Smeg cookers have side opening doors which allow easy access letting you get closer to the oven, especially useful for people with mobility limitations.

Smeg cookers can be elegantly slotted in between other fitted kitchen furniture for a distinctive choice that is totally safe, thanks to the excellent insulation and outer cooling system that prevents the sides of Smeg cookers from overheating.



BUILDING IN

OVENS

high performance

Smeg creates cookers that combine design and technology in a unique style, with special attention to functionality.



TILTING GRILL

Some cookers feature a tilting grill that can be easily unhooked to clean the roof of the appliance in one simple step.

SOFT CLOSE DOOR

Selected models are equipped with Soft-Close hinges so that the door closes smoothly and silently without slamming.

ECLIPSE BLACK GLASS

Opera cookers now have a special glass which appears black when switched off but when lit during cooking, becomes translucent ensuring perfect visibility of the

MULTIPLE FANS

Some models have two or three fans which offer more efficient heat distribution allowing more uniformed cooking. Preheating time is significantly reduced resulting in greatly improved cooking



AIR COOLING SYSTEM

The sides, the door and the components outside the cooker remain cool, ensuring greater safety and a longer life for your appliance. The cooling system remains in operation even when cooking is finished, dissipating the accumulated heat inside the cooker.



EXTRA VOLUME

All 90cm wide single cavity cookers have a large usable allowing wider baking trays to be used.

TOUCH TIMER

The circular clocks on Opera cookers have now been replaced with easy to use touch timer displays or LCD displays (depending on the model).



The easy to use large LCD display featured on select models allows functions and temperatures to be visible at a glance. The EASY GUIDE technology offers a number of automatic programmes and customisable recipes (depending on the model) providing an enhanced cooking experience.



HOBS electric solutions

INDUCTION HOBS

Faster than gas cooking, induction technology is based on magnetic fields which induce heat onto a ferrous material in the base of the pan, meaning that the pot becomes the element that cooks the food, and as a result energy efficiency is maximised and heat loss is minimised. It is also easy to clean as splashes do not burn onto the hob top.

CERAMIC HOBS

Cookers with ceramic hobs can be found in the different aesthetic lines, they have automatic safety cut-outs and individual residual heat indicators for all the cooking

High quality materials and stringent checks during the manufacturing process ensure a reliable and long lasting hob.



gas solutions

The **Teppanyaki grill** plate offers a different cooking style option, using a hot plate to grill food and seal in the flavours.

This large powerful **WOK burner** is ideal for lovers of oriental cuisine or when high speed cooking is required. The 2 rings of flames can be controlled together or individually.

All Smeg hob tops have an anti-overflow feature, with the 90cm models capable of holding 4.5 litres. This special feature avoids spills of liquid thus protecting the kitchen furniture on either side





Heavy duty cast iron pan stands for maximum stability and safety.

Cookers accessories can be found on pages 80-83

excellence as a standard different cooking functions





VIDE

The effective circulation of hot air from the combination of the fan and circular heating element, means that a number of dishes can be cooked together at the same time with no transference of flavours or smells.



TRADITIONAL

Static top and bottom heat ensures food remains moist when cooked for longer periods of time. Ideal for slow baked cakes and casserole.

Excellence as standard



OPTIMAL ENERGY EFFICIENCY

Some cookers in the range now offer an impressive A+ energy rating and most are A rated, designed to perform at maximum efficiency while reducing energy consumption to the



TELESCOPIC SHELVES

Telescopic rails allow hot food to be checked very safely, particularly useful when grilling, and are extremely convenient and easy to use. Many models have these rails as standard, or are available as an optional accessory.



5 COOKING LEVELS

Most oven compartments offer either 5 or 4 cooking levels, plenty of room and flexibility. Cookers with a tall oven cavity have 9 cooking levels, perfect for batch baking.



SAFE COOK

Closed door grilling allows you to grill with the door closed, keeping cooking smells inside the oven and out of the kitchen to ensure a safe cooking environment and reduce energy consumption.



PYROLYTIC CLEANING

This automatic cleaning function works by heating the inside of the oven to 500°C to burn off any grease and dirt. Quadruple glazed and Cooler touch doors, mean that during the Pyrolytic cleaning cycle, the outer glass will become no hotter than 55°C.



VAPOR CLEAN

Make cleaning an easier task by simply putting a little water & detergent into the hollow of the oven base to generate vapor and release burnt on food from the walls of the oven.





ALL GLASS REMOVABLE INNER DOOR

The single flat surface of the inner door is extremely easy to keep clean and it can be removed completely if necessary.

OPERA

Modern in its design with a clean and elegant styling, ergonomic lever shaped controls and robust handles, Opera is a truly aspirational range of cookers for serious cooks. Crafted with minute attention to detail and using 18/10 Stainless Steel to ensure long lasting and excellent results.



A5-81

150CM, Opera, Dual cavity cooker with gas hob & electric griddle, finger friendly St/stefi



MAIN OVEN:



8 functions Inc Circulaire element with fan Oven GROSS capacity: 90 litres Oven NET capacity: 77 litres

Touch display

Eclipse glass

Air cooling system
Closed door grilling
Triple glazed removable door
Removable inner door glass
Metal side supports, 4 cooking levels

AUXILIARY OVEN:



8 functions Inc Circulaire element with fan Oven GROSS capacity: 70 litres Oven NET capacity: 54 litres

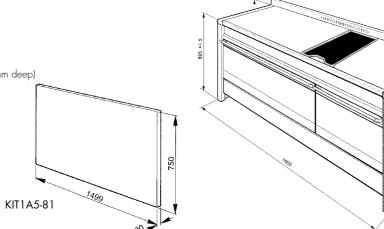
Touch display

Air cooling system
Closed door grilling
Triple glazed removable door
Removable inner door glass
Metal side supports, 4 cooking levels
Special Pizza function

ACCESSORIES INCLUDED:

2 baking trays, 3 chrome shelves, 1 grill mesh, pizza stone + cover + shovel, 1 extra deep tray (40mm deep)

Pull out full width storage drawer



HOB:



7 burners + Griddle
Front left: Ultra rapid 4.20 kW
Rear left: 1.80 kW
Front centre: 1.00 kW
Rear centre: Rapid 3.00 kW
Front right: 1.00 kW
Rear right: Fishburner 1.90 kW
Right: Ultra rapid 5.00 kW
Electric griddle: 1.60 kW with Teflon coated plate
Heavy duty cast iron pan stands
Automatic electronic ignition
Safety valves
Adaptable for LPG

Nominal power: 8.00 kW Supply can vary depending on usage, please consult a qualified electrican for ampere requirement

 $\ensuremath{\mathsf{NB}}\xspace$ See hood section for matching Opera hoods



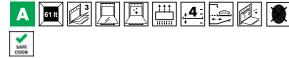
KD150HXE + KIT1A5-81 + A5-81

A4-81

120cm, Opera, Dual cavity cooker with gas hob & electric GRIDDLE, FINGER FRIENDLY ST/STEEL



MAIN OVEN:



8 functions Inc Circulaire element with fan Oven GROSS capacity: 70 litres
Oven NET capacity: 61 litres Touch display

Eclipse glass

Air cooling system Closed door grilling

Triple glazed removable door

Metal side supports, 4 cooking levels

AUXILIARY OVEN:



6 functions Inc Upper & lower element with fan Oven GROSS capacity: 70 litres Oven NET capacity: 55 litres Minute minder Air cooling system Closed door grilling

Triple glazed removable door Removable inner door glass Metal side supports, 4 cooking levels Special Pizza function

ACCESSORIES INCLUDED:

1 roasting/grill pan (20mm deep), 2 grill meshes, 2 extra deep trays (40mm deep), 3 chrome shelves, 1 set of partially extractable telescopic guides, pizza stone + cover + shovel

Pull out full width storage drawer



120cm, Opera, Dual cavity cooker with gas hob & electric GRIDDLE, BLACK





6 burners + Griddle Front left: Ultra rapid 4.20 kW Rear left: 1.80 kW Front centre: 1.00 kW Rear centre: Rapid 3.00 kW Electric griddle: 1.60 kW with Teflon coated plate Front right: 1.00 kW Rear right: Fishburner 1.90 kW Heavy duty cast iron pan stands

Nominal power: 7.5 kW

for ampere requirement

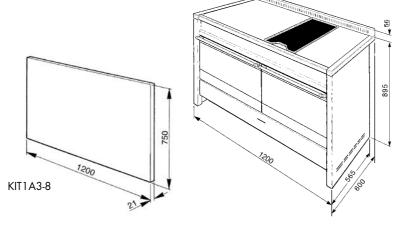
Supply can vary depending on usage, please consult a qualified electrican



Automatic electronic ignition Safety valves

Adaptable for LPG

NB: See hood section for matching Opera hoods



30

A3-81

120cm, Opera, Dual cavity cooker with gas hob & electric griddle, finger FRIENDLY ST/STEEL



MAIN OVEN:





8 functions Inc Circulaire element with fan Oven GROSS capacity: 90 litres Oven NET capacity: 77 litres

Touch display Eclipse glass

Air cooling system Closed door grilling Triple glazed removable door Metal side supports, 4 cooking levels

AUXILIARY OVEN:



4 functions Inc Upper & lower element Oven GROSS capacity: 42 litres Oven NET capacity: 40 litres Air cooling system Closed door grilling Triple glazed removable door Metal side supports, 4 cooking levels

ACCESSORIES INCLUDED:

3 baking trays, 3 chrome shelves, 1 grill mesh, 1 rotisserie kit

Pull out full width storage drawer

HOB:



6 burners + Griddle Front left: Ultra rapid 4.20 kW Rear left: 1.80 kW

Front centre: 1.00 kW Rear centre: Rapid 3.00 kW

Electric griddle: 1.60 kW with Teflon coated plate Front right: 1.00 kW Rear right: Fishburner 1.90 kW

Heavy duty cast iron pan stands Automatic electronic ignition

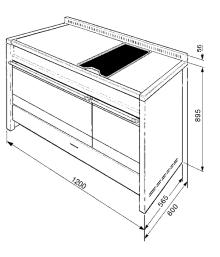
Safety valves Adaptable for LPG

Nominal power: 6.80 kW

Supply can vary depending on usage, please consult a qualified electrican for ampere requirement

NB: See hood section for matching Opera hoods





HOB:

100cm, Opera, Dual cavity cooker with mulifunction oven &

gas hob, Gloss Black



MAIN OVEN:



8 functions Inc Circulaire element with fan Oven GROSS capacity: 70 litres Oven NET capacity: 61 litres

Touch display Eclipse glass

Air cooling system Closed door grilling Triple glazed removable door Metal side supports, 4 cooking levels

AUXILIARY OVEN:



6 functions Inc Upper & lower element with fan Oven GROSS capacity: 36 litres Oven NET capacity: 35 litres

Air cooling system Closed door grilling

Triple glazed removable door Metal side supports, 4 cooking levels

ACCESSORIES INCLUDED:

1 roasting/grill pan (20mm deep), 1 extra deep tray (40mm deep), 2 grill meshes, 2 chrome shelves, 1 baking tray, 1 rotisserie kit

Pull out full width storage drawer





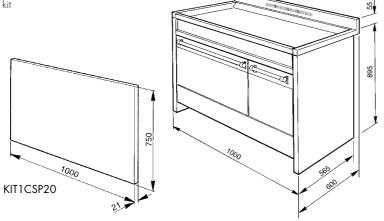
A2BL-81

6 burners Front left: 1.80 kW Rear left: Ultra rapid 4.20 kW Front centre: 1.00 kW Rear centre: 1.80 kW Front right: Ultra rapid 4.20 kW Rear right: Rapid 3.00 kW Heavy duty cast iron pan stands Automatic electronic ignition Safety valves Adaptable for LPG

Nominal power: 5.30 kW

Supply can vary depending on usage, please consult a qualified electrican for ampere requirement

NB: See hood section for matching Opera hoods



A2PY-81

100cm, Opera, Dual cavity cooker with pyrolytic multifunction OVEN & GAS HOB, FINGER FRIENDLY ST/STEEL



MAIN OVEN:



10 functions Inc Circulaire element with fan Oven GROSS capacity: 70 litres Oven NET capacity: 61 litres

Touch display Eclipse glass

Air cooling system Closed door grilling Quadruple glazed door Pyrolytic cleaning function

Metal side supports, 4 cooking levels

AUXILIARY OVEN:



6 functions Inc Upper & lower element with fan Oven GROSS capacity: 36 litres Oven NET capacity: 35 litres Air cooling system Closed door grilling Triple glazed removable door Metal side supports, 4 cooking levels

ACCESSORIES INCLUDED:

1 extra deep tray (40mm deep), 3 chrome shelves, 2 rotisserie kits 1 baking tray, 1 grill mesh

Pull out full width storage drawer

NB: See hood section for matching Opera hoods



PYROIYTIC

PYROLYTIC & INDUCTION

100cm, Opera, Dual cavity cooker with pyrolytic multifunction OVEN & INDUCTION HOB, FINGER FRIENDLY ST/STEEL




HOB: A2PY-81



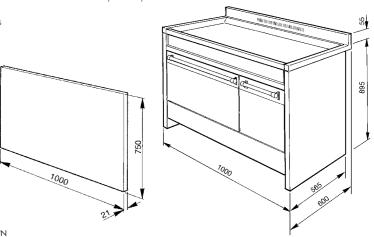
6 burners Front left: 1.80 kW Rear left: Ultra rapid 4.20 kW Front centre: 1.00 kW Rear centre: 1.80 kW Front right: Ultra rapid 4.20 kW Rear right: Rapid 3.00 kW Heavy duty cast iron pan stands Automatic electronic ignition Safety valves Adaptable for LPG

HOB: A2PYID-81



5 "full power" induction zones including Front left: Ø 145mm, 1.40 kW (booster 2.20 kW) Rear left: Ø 180mm, 1.85 kW(booster 3.00 kW) Centre: Ø 270mm, 2.60 kW (booster 3.70 kW) Rear right: Ø 210mm, 2.30 kW (booster 3.70 kW) Front right: Ø 145mm, 1.40 kW (booster 2.20 kW) Automatic safety cut-out

Nominal power: 5.10 kW (A2PY-81), 12.5 kW (A2PYID-81) Supply can vary depending on usage, please consult a qualified electrican for ampere requirement



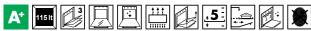
KIT1CSP20 (FOR A2PY-81) AS SHOWN KIT1A2PYID-81 (FOR A2PYID-81), SEE WEBSITE FOR TECHNICAL DRAWING

A1-9

90cm, Opera, Cooker with multifunction oven & gas hob, FINGER FRIENDLY ST/STEEL



MAIN OVEN:



















Nominal power: 3.2 kW

NB: See hood section for matching Opera hoods







11 functions Inc Circulaire element with fan Other functions: Defrost by time, Defrost by weight, Warming, Rising

50 automatic programmes
10 customisable recipes
Oven GROSS capacity: 129 litres

Oven NET capacity: 115 litres Large LCD display

Eclipse glass Triple fan

Air cooling system

Closed door grilling
Triple glazed removable door

Removable inner door glass

Vapour clean function

Metal side supports, 5 cooking levels

Soft close door

ACCESSORIES INCLUDED:

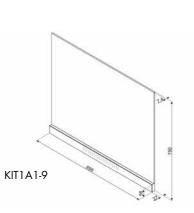
2 extra deep trays (40mm deep), 1 grill mesh, 2 chrome shelves, 1 rotisserie kit, 1 set of partially extractable telescopic guides

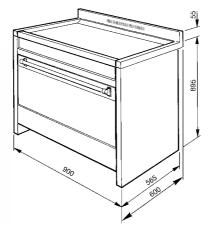
Pull out full width storage drawer

HOB:



6 burners Front left: Ultra rapid 4.20 kW Rear left: Rapid 3.00 kW Front centre: 1.00 kW Rear centre: 1.80 kW Front right: 1.80 kW Rear right: Rapid 3.00 kW Heavy duty cast iron pan stands Automatic electronic ignition Safety valves Adaptable for LPG





3333 3 3333

Supply can vary depending on usage, please consult a qualified electrican

A1PYID-9

PYROLYTIC & INDUCTION

90cm, Opera, Cooker with Multifunction Pyrolytic oven & INDUCTION HOB, FINGER FRIENDLY ST/STEEL



MAIN OVEN:



13 functions Inc Circulaire element with fan

Other functions: Defrost by time, Defrost by weight, Warming, Rising

50 automatic programmes 10 customisable recipes

Oven GROSS capacity: 129 litres Oven NET capacity: 115 litres
Large LCD display

Eclipse glass Triple fan

Air cooling system
Closed door grilling
Quadruple glazed door

Removable inner door glass

Pyrolytic cleaning function

Metal side supports, 5 cooking levels

Soft close door

ACCESSORIES INCLUDED:

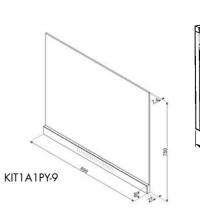
2 extra deep trays (40mm deep), 1 grill mesh, 2 chrome shelves, 1 rotisserie kit, 1 set of partially extractable telescopic guides

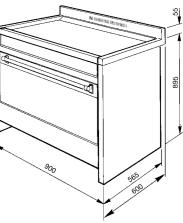
Pull out full width storage drawer

HOB:



5 'full power' induction zones including Front left: Ø 145mm, 1.40 kW (booster 2.20 kW) Rear left: Ø 180mm, 1.85 kW (booster 3.00 kW) Centre: Ø 270mm, 2.60 kW (booster 3.70 kW) Rear right: Ø 210mm, 2.30 kW (booster 3.70 kW) Front right: Ø 145mm, 1.40 kW (booster 2.20 kW) Automatic safety cut-out





Nominal power: 11.40 kW

Supply can vary depending on usage, please consult a qualified electrican for ampere requirement

NB: See hood section for matching Opera hoods

PORTOFINO

This colourful range, inspired by the rich tones of the Mediterranean, offers superb performance, and is characterised by the clean lines typical of professional kitchen design. The Portofino cooker expresses its unique charm in any position in the kitchen, whether built-in or free standing, providing a unique flash of colour. Coloured sides add the finishing touch, highlighting the precise attention to detail that transforms these appliances into real design pieces.



CPF120IGMPT **PYROLYTIC**

120cm, Portofino, Dual cavity cooker with mixed fuel hob, TURQUOISE



MAIN OVEN:

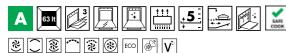


10 functions Inc Circulaire element with fan Oven GROSS capacity: 79 litres
Oven NET capacity: 70 litres

Touch display

Air cooling system Closed door grilling Quadruple glazed removable door Metal side supports, 5 cooking levels Pyrolytic cleaning function Soft close door

AUXILIARY OVEN:



9 functions Inc Circulaire element with fan Oven GROSS capacity: 79 litres Oven NET capacity: 63 litres

Touch display

Air cooling system Closed door grilling Triple glazed removable door Removable inner door glass Metal side supports, 5 cooking levels Vapor clean function Soft close door

ACCESSORIES INCLUDED:

2 roasting/grill pans (20mm deep), 2 grill meshes, 2 extra deep trays (40mm deep), 2 chrome shelves, 2 set of partially extractable telescopic guides, 1 x meat probe.

Pull out full width storage drawer



HOB:



3 burners + Griddle + Induction Left: Ultra rapid 4.20 kW Front centre: 1.80 kW Rear centre: 3.00 kW Electric griddle: 1.60 kW Front right induction: 210 mm, 2.10 kW (booster 2.30 kW) Rear right induction: 210 mm, 1.60 kW (booster 1.85 kW) Heavy duty cast iron pan stands Automatic electronic ignition Safety valves Adaptable for LPG Automatic safety cut-out

Nominal power: 10.90 kW

Supply can vary depending on usage, please consult a qualified electrican for ampere requirement

NB: See hood section for matching Portofino hoods

Dimensions: 120cm x 60cm. For technical drawing please see www.smeguk.com



BLACK



WHITE



CPF120IGMPX

ST/STEEL









RED



CPF9GPOG

PYROLYTIC

90cm, Portofino, Cooker with pyrolytic multifunction oven &GAS HOB, OLIVE GREEN



MAIN OVEN:

















12 functions Inc Circulaire element with fan

Other functions: Defrost by time, Defrost by weight, Rising

20 automatic programmes

Oven GROSS capacity: 129 litres Oven NET capacity: 115 litres

Large LCD display
Triple fan

Air cooling system Closed door grilling

Quadruple glazed door Removable inner door glass

Pyrolytic cleaning function Metal side supports, 5 cooking levels

Soft close door

ACCESSORIES INCLUDED:

2 extra deep trays (40mm deep), 1 grill mesh, 2 chrome shelves, 1 rotisserie kit, 1 set of partially extractable telescopic guides

Storage compartment beneath the oven

HOB:



6 burners Front left: Ultra rapid 4.20 kW Rear left: 1.00 kW Front centre: 1.00 kW Rear centre: 1.80 kW Front right: 1.80 kW Rear right: Rapid 3.00 kW Heavy duty cast iron pan stands Automatic electronic ignition Safety valves

Adaptable for LPG

KITC9X9-1

Nominal power: 4.0 kW Supply can vary depending on usage, please consult a qualified electrician for ampere requirement

NB: See hood section for matching Portofino hoods



RED



WHITE



ANTHRACITE









BLACK



YELLOW



ST/STEEL









ORANGE



PYROLYTIC & INDUCTION

90cm, Portofino, Cooker with pyrolytic multifunction oven &INDUCTION HOB, RED





MAIN OVEN:

















42



12 functions Inc Circulaire element with fan

Other functions: Defrost by time, Defrost by weight, Rising

20 automatic programmes

Oven GROSS capacity: 129 litres Oven NET capacity: 115 litres

Large LCD display
Triple fan

Air cooling system

Closed door grilling

Quadruple glazed door

Removable inner door glass

Pyrolytic cleaning function Metal side supports, 5 cooking levels

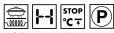
Soft close door

ACCESSORIES INCLUDED:

2 extra deep trays (40mm deep), 1 grill mesh, 2 chrome shelves, 1 rotisserie kit, 1 set of partially extractable telescopic guides

Storage compartment beneath the oven

HOB:





5 full power induction zones Front left: Ø 145 mm, 1.40 kW (booster 2.20 kW) Rear left: 180 mm, 1.85 kW (booster 3.00 kW) Central: 270 mm, 2.60 kW (booster 3.70 kW) Rear right: 210 mm, 2.30 kW (booster 3.70 kW) Front right: 145 mm, 1.40 kW (booster 2.20 kW)

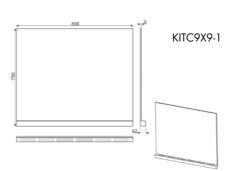
Automatic safety cut-out

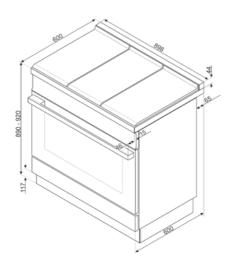
Nominal power: 11.4 kW

Supply can vary depending on usage, please consult a qualified electrician

for ampere requirement

NB: See hood section for matching Portofino hoods







OLIVE GREEN



WHITE



CPF9IPAN

ANTHRACITE







CPF9IPOR

ORANGE



BLACK



YELLOW









ST/STEEL



VICTORIA

Inspired by Smeg's very first 'Elisabeth' cooker produced in 1948, the Victoria range perfectly captures the essence of timeless classic design and exclusive aesthetics, thanks to Smeg's signature 1950's style branding and premium build quality.

Two differently styled cookers **Burghley** and **Blenheim** are based on the Victoria aesthetic, but with a more modest specification. These can be found towards the end of this section.



COOKERS

TR4110GR

110cm, Victoria, Traditional four cavity cooker with gas hob,



MAIN OVEN: TOP RIGHT



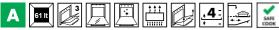
















Oven NET capacity: 61 litres

Digital electronic clock/programmer

Air cooling system
Closed door grilling
Triple glazed removable door
Removable inner door glass

Vapor clean function

Metal side supports, 4 cooking levels

Side opening door

AUXILIARY OVEN: LOWER LEFT





















ACCESSORIES INCLUDED:

Far left: Ultra rapid 4.20 kW Front left: 1.00 kW Rear left: 2.90 kW Front centre: 2.90 kW

Heavy duty cast iron pan stands

Automatic electronic ignition

Nominal power: 8.40 kW

NB: See hood section for matching Victoria hoods

ampere requirement

HOB:

7 burners

UR

Rear centre: 1.00 kW Front right: 1.80 kW Rear right: 1.80 kW

Safety valves Adaptable for LPG

46

partially extractable telescopic guides

3 extra deep trays (40mm deep), 2 grill meshes, 5 chrome shelves, 2 sets of

Storage drawer: Lower right - internal dimensions: H140 X W420 X D400mm

Supply can vary depending on usage, please consult a qualified electrican for



7 functions inc upper & lower element with fan Oven GROSS capacity: 70 litres
Oven NET capacity: 61 litres

Air cooling system

Closed door grilling Triple glazed removable door

Removable inner door glass Vapor clean function Metal side supports, 4 cooking levels

GRILL COMPARTMENT: TOP LEFT



Side opening door





Oven NET capacity: 36 litres Air cooling system Closed door grilling

Triple glazed removable door Removable inner door glass

Metal side supports, 2 cooking levels Full variable grill, max power 2.7 kW

TR4110BL1



TR4110RW1

RED WINE



GLOSS CREAM









PINK



PASTEL BLUE



ST/STEEL

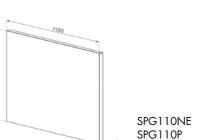


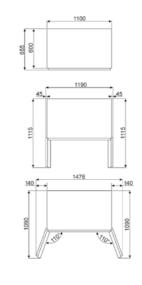


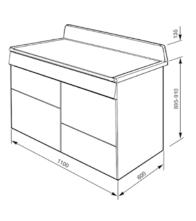


NB: Available whilst stocks last









COOKERS

INDUCTION

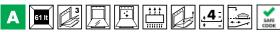
110cm, Victoria, Traditional four cavity cooker with induction HOB, RED WINE



MAIN OVEN: TOP RIGHT



















7 functions Inc Circulaire element with fan Oven GROSS capacity: 70 litres

Oven NET capacity: 61 litres

Digital electronic clock/programmer

Air cooling system
Closed door grilling

Triple glazed removable door Removable inner door glass

Vapor clean function

Metal side supports, 4 cooking levels

Side opening door

AUXILIARY OVEN: LOWER LEFT























48

ACCESSORIES INCLUDED:

HOB:

partially extractable telescopic guides

STOP P

Automatic safety cut-out Nominal power: 19.5 kW

5 "full power" induction zones including Front left: Ø 175mm, 1.30 kW (booster 1.40 kW)

Rear left: Ø 215mm, 2.30 kW (booster 3.00 kW)
Centre: Ø 265mm, 2.30 kW (booster 3.00 kW)
Rear right: Ø 215mm, 2.30 kW (booster 3.00 kW)
Front right: Ø 175mm, 1.30 kW (booster 1.40 kW)

NB: See hood section for matching Victoria hoods

3 extra deep trays (40mm deep), 2 grill meshes, 5 chrome shelves, 2 sets of

Storage drawer: Lower right - internal dimensions: H140 X W420 X D400mm

Supply can vary depending on usage, please consult a qualified electrican for

7 functions inc upper & lower element with fan

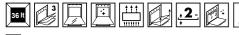
Oven GROSS capacity: 70 litres
Oven NET capacity: 61 litres Air cooling system Closed door grilling

Triple glazed removable door Removable inner door glass

Vapor clean function Metal side supports, 4 cooking levels

Side opening door

GRILL COMPARTMENT: TOP LEFT





Oven GROSS capacity: 41 litres Oven NET capacity: 36 litres Air cooling system Closed door grilling Triple glazed removable door Removable inner door glass Metal side supports, 2 cooking levels Full variable grill, max power 2.7 kW

TR4110IBL

GLOSS BLACK



GLOSS CREAM



WHITE







NB: Available whilst stocks last

TR4110IPG

PASTEL GREEN

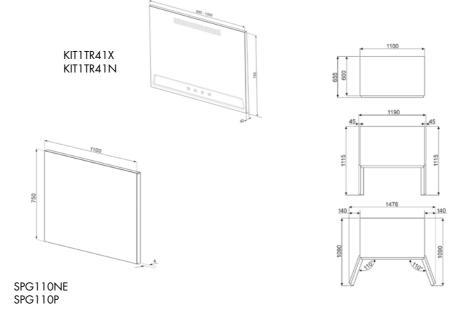


ST/STEEL





NB: Available whilst stocks last



TR103P

100cm, Victoria, Traditional three cavity cooker with gas hob, GLOSS CREAM



MAIN OVEN: LOWER LEFT















9 functions Inc Circulaire element with fan Oven GROSS capacity: 70 litres Oven NET capacity: 61 litres

Digital electronic clock/programmer

Air cooling system Closed door grilling
Triple glazed removable door

Vapor clean function

Metal side supports, 4 cooking levels

Side opening door

AUXILIARY OVEN: RIGHT











&

Oven GROSS capacity: 94 litres Oven NET capacity: 84 litres Air cooling system Double glazed removable door Removable inner door glass Metal side supports, 9 cooking levels Side opening door

GRILL COMPARTMENT: TOP LEFT





Oven GROSS capacity: 41 litres Oven NET capacity: 36 litres Air cooling system Closed door grilling Triple glazed removable door Removable inner door glass Metal side supports, 2 cooking levels Full variable grill, max power 2.7 kW







100cm, Victoria, Traditional three cavity cooker with gas hob,



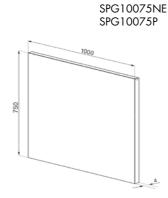
ACCESSORIES INCLUDED:

2 extra deep trays (40mm deep), $\,1$ grill mesh, 7 chrome shelves, $\,1$ set of partially extractable telescopic guides

HOB:



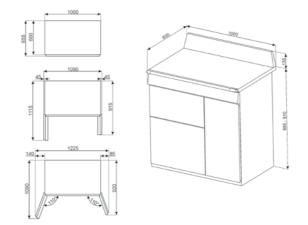
6 burners Front left: Ultra rapid 4.20 kW Rear left: 1.00 kW Front centre: 1.00 kW Rear centre: 1.80 kW Front right: 1.80 kW Rear right: Rapid 2.90 kW Heavy duty cast iron pan stands Automatic electronic ignition Safety valves Adaptable for LPG



Nominal power: 8.9 kW

Supply can vary depending on usage, please consult a qualified electrician for ampere requirement

NB: See hood section for matching Victoria hoods





TR103IP

INDUCTION

TR103IBL

HOB, GLOSS BLACK

INDUCTION

100cm, Victoria, Traditional three cavity cooker with induction HOB, GLOSS CREAM



MAIN OVEN: LOWER LEFT





9 functions Inc Circulaire element with fan Oven GROSS capacity: 70 litres Oven NET capacity: 61 litres

Digital electronic clock/programmer

Air cooling system Closed door grilling Triple glazed removable door

Vapor clean function

Metal side supports, 4 cooking levels Side opening door

AUXILIARY OVEN: RIGHT





Oven GROSS capacity: 94 litres Oven NET capacity: 84 litres Air cooling system Double glazed removable door Removable inner door glass Metal side supports, 9 cooking levels Side opening door

GRILL COMPARTMENT: TOP LEFT



ACCESSORIES INCLUDED:

2 extra deep trays (40mm deep), 1 grill mesh, 7 chrome shelves, 1 set of partially extractable telescopic guides



100cm, Victoria, Traditional three cavity cooker with induction

HOB:

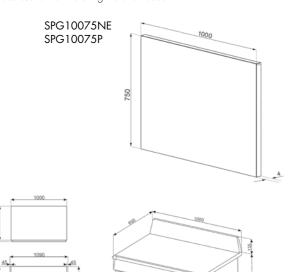


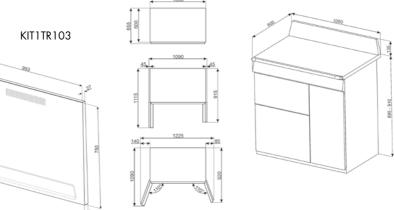
5 'full power' induction zones including
Front left: Ø 180mm, 1.30 kW (booster 1.40 kW)
Rear left: Ø 210mm, 2.30 kW (booster 3.00 kW) Centre: Ø 270mm, 2.30 kW (booster 3.00 kW) Rear right: Ø 180mm, 1.30 kW (booster 1.40 kW) Front right: Ø 210mm, 2.30 kW (booster 3.00 kW)

Nominal power: 20 kW

Supply can vary depending on usage, please consult a qualified electrican for ampere requirement

NB: See hood section for matching Victoria hoods





90cm, Victoria, Traditional three cavity cooker with gas hob,



MAIN OVEN: LOWER LEFT



9 functions Inc Circulaire element with fan Oven GROSS capacity: 70 litres Oven NET capacity: 61 litres

Digital electronic clock/programmer

Air cooling system Closed door grilling Triple glazed removable door Removable inner door glass

Vapor clean function

Metal side supports, 4 cooking levels

Side opening door

AUXILIARY OVEN: RIGHT













Circulaire element with fan Oven GROSS capacity: 69 litres
Oven NET capacity: 62 litres Air cooling system Double glazed removable door Removable inner door glass

Metal side supports, 9 cooking levels Side opening door





Oven GROSS capacity: 41 litres Oven NET capacity: 36 litres Air cooling system Closed door grilling Triple glazed removable door Removable inner door glass Metal side supports, 2 cooking levels Full variable grill, max power 2.7 kW



TR93P Gloss cream

TR93BL

90cm, Victoria, Traditional three cavity cooker with gas hob,



ACCESSORIES INCLUDED:

2 extra deep trays (40mm deep), 1 grill mesh, 7 chrome shelves, 1 set of partially extractable telescopic guides

SPG9075NE

SPG9075P

SPG9075S

HOB:



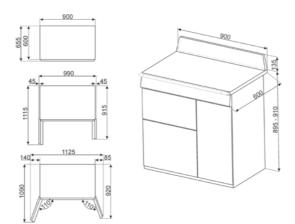
6 burners Front left: Ultra rapid 4.20 kW Rear left: 1.00 kW Front centre: 1.00 kW Rear centre: 1.80 kW

Front right: 1.80 kW Rear right: 2.90 kW Heavy duty cast iron pan stands Automatic electronic ignition Safety valves Adaptable for LPG

Nominal power: 8.3 kW Supply can vary depending on usage, please consult a qualified electrician for ampere require

NB: See hood section for matching Victoria hoods







INDUCTION

TR93IBL

HOB, GLOSS BLACK

INDUCTION

90cm, Victoria, Traditional three cavity cooker with induction HOB, GLOSS CREAM



MAIN OVEN: LOWER LEFT



9 functions Inc Circulaire element with fan Oven GROSS capacity: 70 litres Oven NET capacity: 61 litres

Digital electronic clock/programmer

Air cooling system Closed door grilling

Triple glazed removable door Removable inner door glass Vapor clean function

Metal side supports, 4 cooking levels Side opening door

AUXILIARY OVEN: RIGHT



Circulaire element with fan Oven GROSS capacity: 69 litres Oven NET capacity: 62 litres Air cooling system Double glazed removable door Removable inner door glass

Metal side supports, 9 cooking levels Side opening door

GRILL COMPARTMENT: TOP LEFT



Oven GROSS capacity: 41 litres Oven NET capacity: 36 litres Air cooling system Closed door grilling Triple glazed removable door Removable inner door glass Metal side supports, 2 cooking levels Full variable grill, max power 2.7 kW



53

TR93IX St/steel



90cm, Victoria, Traditional three cavity cooker with induction

SMEG

ACCESSORIES INCLUDED:

2 extra deep trays (40mm deep), 1 grill mesh, 7 chrome shelves, 1 set of partially extractable telescopic guides

HOB:

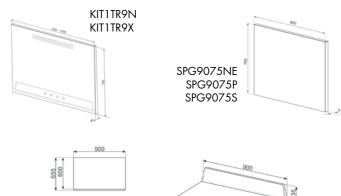


5 full power induction zones Front left: Ø 180 mm, 1.30 kW (booster 1.40 kW) Rear left: Ø 210 mm, 2.30 kW (booster 3.00 kW) Centre: Ø 270 mm, 2.30 kW (booster 3.00 kW) Rear right: Ø 180 mm, 1.30 kW (booster 1.40 kW) Front right: Ø 210 mm, 2.30 kW (booster 3.00 kW) Automatic safety cut-out

Nominal power: 19.4 kW

Supply can vary depending on usage, please consult a qualified electrician for ampere requirement

NB: See hood section for matching Victoria hoods





TR90X9

TR90P9

90cm, Victoria, Traditional cooker with multifunction oven & gas hob, Gloss cream



MAIN OVEN:



10 functions Inc Circulaire element with fan Oven GROSS capacity: 129 litres
Oven NET capacity: 115 litres
Digital electronic clock/programmer

Double fan Air cooling system Closed door grilling Triple glazed removable door Removable inner door glass Vapor clean function Metal side supports, 5 cooking levels Soft close door

ACCESSORIES INCLUDED:

2 extra deep trays (40mm deep), 1 grill mesh, 2 chrome shelves, 1 rotisserie kit

Pull out full width storage drawer beneath the oven

HOB:



Front left: Rapid 2.90 kW Rear left: 1.80 kW Central: Ultra rapid 5.00 kW Rear right: 1.80 kW Front right: 1.00 kW Heavy duty cast iron pan stands Automatic electronic ignition Safety valves Adaptable for LPG

Nominal power: 3.2 kW Supply can vary depending on usage, please consult a qualified electrician for ampere

NB: See hood section for matching Victoria hoods

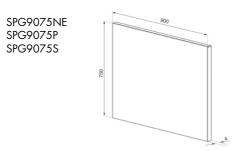


TR90X9 St/steel



90cm, Victoria, Traditional cooker with multifunction oven & GAS HOB, GLOSS BLACK

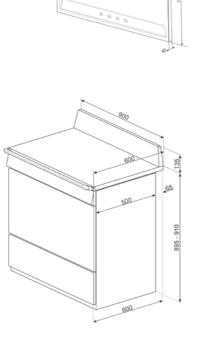




KIT1TR9N

KIT1TR9X







TR62P

60cm, Victoria, Traditional dual cavity cooker with gas hob, GLOSS CREAM



MAIN OVEN:























Circulaire element with fan Oven GROSS capacity: 70 litres
Oven NET capacity: 61 litres
Digital electronic clock/programmer Air cooling system

Double glazed removable door Removable inner door glass Metal side supports, 4 cooking levels

AUXILIARY OVEN:











4 functions Inc Upper & lower element Oven GROSS capacity: 41 litres Oven NET capacity: 35 litres Air cooling system Closed door grilling Double glazed removable door Removable inner door glass Metal side supports, 2 cooking levels

ACCESSORIES INCLUDED:

2 extra deep trays (40mm deep), 2 grill meshes, 3 chrome shelves, 1 set of totally extractable telescopic guides

HOB: TR62P & TR62BL



4 burners Front left: Ultra rapid 4.20 kW Rear left: 1.80 kW Rear right: 1.80 kW Front right: 1.00 kW Heavy duty cast iron pan stands Automatic electronic ignition

Safety valves Adaptable for LPG



INDUCTION

60cm, Victoria , Traditional dual cavity cooker with induction HOB, GLOSS BLACK



HOB: TR62IP & TR62IBL





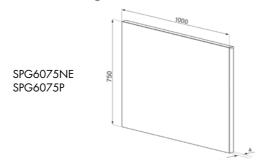




4 full power induction zones Front left: Ø 180 mm, 1.85 kW (booster 3.00 kW) Rear left: Ø 180 mm, 1.85 kW (booster 3.00 kW) Rear right: Ø 210 mm, 2.30 kW (booster 3.70 kW) Front right: Ø 145 mm, 1.40 kW (booster 2.20 kW) Automatic safety cut-out

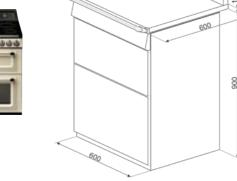
Nominal power: 5.5 kW (TR62P/BL), 12.7 kW (TR62IP/IBL) Supply can vary depending on usage, please consult a qualified electrician for ampere requirement

NB: See hood section for matching Victoria hoods











90cm, Burghley, Three cavity cooker with gas hob, Gloss black



MAIN OVEN: LOWER LEFT

















Circulaire element with fan Oven GROSS capacity: 70 litres
Oven NET capacity: 61 litres
Digital electronic clock/programmer Air cooling system Triple glazed removable door

Removable inner door glass Metal side supports, 4 cooking levels Side opening door

AUXILIARY OVEN: RIGHT













GRILL COMPARTMENT: TOP LEFT

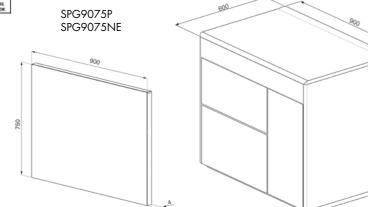












58

BU93P

90cm, Burghley, three cavity cooker with gas hob, Gloss



ACCESSORIES INCLUDED:

6 chrome shelves, 1 extra deep tray (40mm deep), 1 grill mesh

HOB:



5 burners Front left: Rapid 2.90 kW Rear left: 1.80 kW Central: Ultra rapid 4.00 kW Rear right: 1.80 kW Front right: 1.00 kW Heavy duty cast iron pan stands Automatic electronic ignition

Safety valves Adaptable for LPG

Nominal power: 7.3 kW Supply can vary depending on usage, please consult a qualified electrician for ampere requirement

BM93P

90cm, Blenheim, Three Cavity Cooker with Gas Hob, Gloss



MAIN OVEN: LOWER LEFT















Circulaire element with fan Oven GROSS capacity: 68 litres
Oven NET capacity: 61 litres
Digital electronic clock/programmer Air cooling system
Triple glazed removable door
Removable inner door glass Metal side supports, 4 cooking levels Side opening door

AUXILIARY OVEN: RIGHT



%









Circulaire element with fan Oven GROSS capacity: 69 litres Oven NET capacity: 62 litres Air cooling system Double glazed removable door Metal side supports, 9 cooking levels Side opening door

GRILL COMPARTMENT: TOP LEFT













Oven GROSS capacity: 41 litres Oven NET capacity: 35 litres Air cooling system Closed door grilling Triple glazed removable door Removable inner door glass Metal side supports, 2 cooking levels Full variable grill, max power 2.7 kW

ACCESSORIES INCLUDED:

6 chrome shelves, 1 extra deep tray (40mm deep), 1 grill mesh

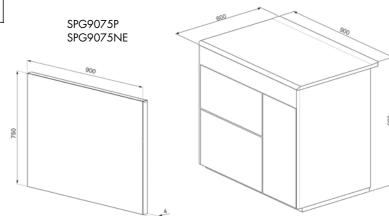
HOB:



5 burners Front left: Rapid 2.90 kW Rear left: 1.80 kW Centre: Ultra rapid 4.00 kW Rear right: 1.80 kW Front right: 1.00 kW Heavy duty cast iron pan stands Automatic electronic ignition Safety valves Adaptable for LPG

Nominal power: 7.3 kW Supply can vary depending on usage, please consult a qualified electrician for ampere requirement

NB: Available whilst stocks last



SYMPHONY

The aesthetic style of the Symphony range conveys the look and feel of a specialist kitchen in a domestic environment.

Characterised by a contemporary and distinctive square design, ergonomic control knobs and stainless steel handles, this range is a clear extension of the Classic family.





110cm, Symphony, Four Cavity Cooker with Gas Hob, FINGER FRIENDLY ST/STEEL



MAIN OVEN: TOP RIGHT



7 functions Inc Circulaire element with fan Oven GROSS capacity: 70 litres
Oven NET capacity: 61 litres
Digital electronic clock/programmer

Air cooling system
Closed door grilling
Triple glazed removable door Removable inner door glass

Vapor clean function Metal side supports, 4 cooking levels

Side opening door

AUXILIARY OVEN: LOWER LEFT



7 functions Inc Upper & lower element with fan Oven GROSS capacity: 70 litres
Oven NET capacity: 61 litres
Air cooling system Closed door grilling Triple glazed removable door Removable inner door glass Vapor clean function

Metal side supports, 4 cooking levels Side opening door

GRILL COMPARTMENT: TOP LEFT



- Oven GROSS capacity: 41 litres

Oven NET capacity: 36 litres Air cooling system
Closed door grilling Triple glazed removable door Removable inner door glass Metal side supports, 2 cooking levels



SYD4110BL Gloss black



Full variable grill, max power 2.7 kW

ACCESSORIES INCLUDED:

3 extra deep trays (40mm deep), 2 grill meshes, 5 chrome shelves, 2 sets of partially extractable telescopic guides

Storage drawer: Lower right - Internal dimensions: H160 X W375 X D390mm

KITS110X8

HOB:



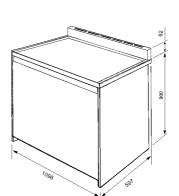
7 burners Left: Ultra rapid 4.20 kW Front left: 1.00 kW
Rear left: Rapid 2.90 kW Front centre: Rapid 2.90 kW Rear centre: 1.00 kW Front right: 1.80 kW Rear right: 1.80 kW

Heavy duty cast iron pan stands Automatic electronic ignition Safety valves Adaptable for LPG

Nominal power: 8.4 kW

Supply can vary depending on usage, please consult a qualified electrician for

NB: See hood section for matching Symphony hoods





INDUCTION

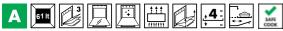
110cm, Symphony, Four cavity cooker with induction hob, GLOSS BLACK



MAIN OVEN: TOP RIGHT



















7 functions Inc Circulaire element with fan Oven GROSS capacity: 70 litres

Oven NET capacity: 61 litres Digital electronic clock/programmer

Air cooling system
Closed door grilling
Triple glazed removable door

Removable inner door glass

Vapor clean function Metal side supports, 4 cooking levels

Side opening door

AUXILIARY OVEN: LOWER LEFT





























7 functions Inc Upper & Lower element with fan

Oven GROSS capacity: 70 litres
Oven NET capacity: 61 litres

Air cooling system Closed door grilling

Triple glazed removable door Removable inner door glass

Vapor clean function Metal side supports, 4 cooking levels Side opening door

GRILL COMPARTMENT: TOP LEFT















SYD41101 St/steel



Metal side supports, 2 cooking levels Full variable grill, max power 2.7 kW

3 extra deep trays (40mm deep), 2 grill meshes, 5 chrome shelves, 2 sets of

Storage drawer: Lower right - Internal dimensions: H160 X W375 X D390mm

HOB:









5 full power induction zones Front left: Ø 180 mm, 1.30 kW (booster 1.40 kW) Rear left: Ø 210 mm, 2.30 kW (booster 3.00 kW)

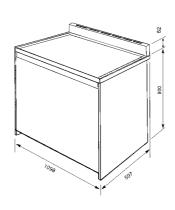
Centre: Ø 270 mm, 2.30 kW (booster 3.00 kW) Rear right: \varnothing 210 mm, 2.30 kW (booster 3.00 kW) Front right: \varnothing 180 mm, 1.30 kW (booster 1.40 kW) Automatic safety cut-out

Nominal power: 19.5 kW

KITS110X8

Supply can vary depending on usage, please consult a qualified electrician for ampere requirement

NB: See hood section for matching Symphony hoods





COOKERS

INDUCTION

SY93

90cm, Symphony, Three Cavity Cooker with Gas Hob, FINGER FRIENDLY ST/STEEL



MAIN OVEN: LOWER LEFT







9 functions Inc Circulaire element with fan Oven GROSS capacity: 70 litres

Oven NET capacity: 61 litres Digital electronic clock/programmer

Air cooling system Closed door grilling

Triple glazed removable door

Removable inner door glass Vapor clean function

Metal side supports, 4 cooking levels

Side opening door

AUXILIARY OVEN: RIGHT









Circulaire element with fan Oven GROSS capacity: 69 litres Oven NET capacity: 62 litres Air cooling system Double glazed removable door Removable inner door glass Metal side supports, 9 cooking levels

GRILL COMPARTMENT: TOP LEFT







Side opening door

Oven GROSS capacity: 41 litres Oven NET capacity: 36 litres Air cooling system Closed door grilling Triple glazed removable door Removable inner door glass Metal side supports, 2 cooking levels Full variable grill, max power 2.7 kW

SY93BL

90cm, Symphony, Three Cavity Cooker with Gas Hob, Gloss



ACCESSORIES INCLUDED:

2 extra deep trays (40mm deep), $\,1$ grill mesh, 7 chrome shelves, $\,1$ set of partially extractable telescopic guides

HOB:



6 burners

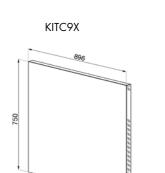
Front left: Ultra rapid 4.20 kW Rear left: 1.00 kW Front centre: 1.00 kW Rear centre: 1.80 kW Front right: 1.80 kW Rear right: 2.90 kW Heavy duty cast iron pan stands

Automatic electronic ignition Safety valves

Adaptable for LPG

Nominal power: 8.3 kW

Supply can vary depending on usage, please consult a qualified electrician for ampere requirement



66

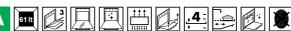


SY931

90cm, Symphony, Three cavity cooker with induction hob, St/



MAIN OVEN: LOWER LEFT











9 functions Inc Circulaire element with fan Oven GROSS capacity: 68 litres Oven NET capacity: 61 litres Digital electronic clock/programmer

Air cooling system Closed door grilling Triple glazed removable door Removable inner door glass

Vapor clean function Metal side supports, 4 cooking levels Side opening door

AUXILIARY OVEN: RIGHT

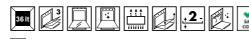






Circulaire element with fan Oven GROSS capacity: 69 litres Oven NET capacity: 62 litres Air cooling system Double glazed removable door Removable inner door glass Metal side supports, 9 cooking levels Side opening door

GRILL COMPARTMENT: TOP LEFT





Oven GROSS capacity: 41 litres Oven NET capacity: 36 litres Air cooling system Closed door grilling
Triple glazed removable door Removable inner door glass Metal side supports, 2 cooking levels Full variable grill, max power 2.7 kW

SY93IBL

INDUCTION

90cm, Symphony, Three cavity cooker with induction hob,



ACCESSORIES INCLUDED:

2 extra deep trays (40mm deep), $\,1\,$ grill mesh, 7 chrome shelves, $\,1\,$ set of partially extractable telescopic guides

HOB:



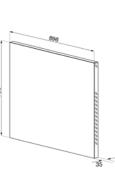
STOP C∓

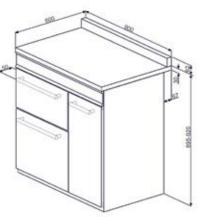
5 full power induction zones Front left: Ø 180 mm, 1.30 kW (booster 1.40 kW) Rear left: Ø 210 mm, 2.30 kW (booster 3.00 kW) Centre: Ø 270 mm, 2.30 kW (booster 3.00 kW) Rear right: Ø 180 mm, 1.30 kW (booster 1.40 kW) Front right: Ø 210 mm, 2.30 kW (booster 3.00 kW) Automatic safety cut-out

Nominal power: 19.4 kW

Supply can vary depending on usage, please consult a qualified electrician for ampere requirement







HOB: SY92PX9

Front left: Ultra rapid 4.20 kW Rear left: 1.00 kW

Front centre: 1.00 kW Rear centre: 1.80 kW

Front right: 1.80 kW

Safety valves Adaptable for LPG

HOB: SY92IPX9

Rear right: Rapid 3.00 kW

Automatic electronic ignition

Heavy duty cast iron pan stands

P H C STOP C T

Front left: Ø 210mm, 2.10 kW (booster 2.30 kW) Rear left: Ø 210mm, 1.60 kW (booster 1.85 kW)

Centre: Ø 270mm, 2.30 kW (booster 3.00 kW)

Rear right: Ø 180mm, 1.20 kW (booster 1.40 kW) Front right: Ø 210mm, 2.30 kW (booster 3.00 kW)

Nominal power: 5.20 kW (SY92PX9), 15.40 kW (SY92IPX9)

Supply can vary depending on usage, please consult a qualified electrican

5 full power induction zones

Automatic safety cut-out

for ampere requirement

UR 6 burners

SYMPHONY



90cm, Symphony dual cavity cooker with pyrolytic multifunction OVEN & INDUCTION HOB, FINGER FRIENDLY ST/STEEL



MAIN OVEN:



10 functions Inc Circulaire element with fan Oven GROSS capacity: 79 litres Oven NET capacity: 70 litres

Touch display Eclipse glass

Air cooling system Closed door grilling Quadruple glazed removable door Removable inner door glass

Pyrolytic cleaning function

Metal side supports, 5 cooking levels

AUXILIARY OVEN:







4 functions inc upper & lower element with fan

Oven GROSS capacity: 36 litres
Oven NET capacity: 35 litres Air cooling system

Closed door grilling Triple glazed removable door Removable inner door glass Metal side supports, 4 cooking levels

ACCESSORIES INCLUDED:

1 extra deep tray (40mm deep), 2 grill meshes, 3 chrome shelves, 1 set of partially extractable telescopic guides, 1 baking tray,

Storage compartment beneath the oven Silver feet and black plinth provided





NB: Height with plinth installed is fixed at 900mm

70cm, Symphony cooker with pyrolytic multifunction oven & gas HOB, FINGER FRIENDLY ST/STEEL



MAIN OVEN:



10 functions Inc Circulaire element with fan Oven GROSS capacity: 79 litres
Oven NET capacity: 70 litres

Touch display

Eclipse glass Air cooling system Closed door grilling Quadruple glazed removable door Removable inner door glass Pyrolytic cleaning function

Metal side supports, 5 cooking levels

ACCESSORIES INCLUDED:

1 extra deep tray (40mm deep), 1 grill mesh, 2 chrome shelves, 1 set of partially extractable telescopic guides

Storage compartment beneath the oven Silver feet

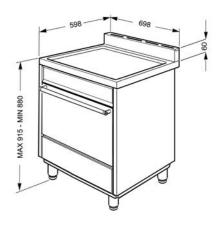
HOB:



Front left: 1.00 kW Rear left: 1.80 kW Centre: Ultra rapid 4.20 kW Rear right: 1.80 kW Front right: 1.00 kW Heavy duty cast iron pan stands Automatic electronic ignition Safety valves Adaptable for LPG

Nominal power: 3.00 kW 13 Amp power supply required





68

69

KITC9X

SY62MX9

60cm, Symphony cooker with double oven & gas hob, FINGER FRIENDLY ST/STEEL



MAIN OVEN:






















7 functions Inc Circulaire element with fan Other functions: Defrost by time

Oven GROSS capacity: 70 litres

Oven NET capacity: 61 litres

Touch display

Eclipse glass

Air cooling system

Closed door grilling

Triple glazed removable door

Removable inner door glass

Vapor clean function

Metal side supports, 4 cooking levels

AUXILIARY OVEN:







Oven GROSS capacity: 41 litres Oven NET capacity: 35 litres Air cooling system Closed door grilling Double glazed removable door Removable inner door glass Metal side supports, 2 cooking levels

ACCESSORIES INCLUDED:

1 roasting/grill pan (20mm deep), 2 extra deep trays (40mm deep), 2 grill meshes, 1 set of partially extractable telescopic guides, 2 chrome shelves

HOB:



4 burners

Front left: Ultra rapid 4.20 kW

Rear left: 1.80 kW Rear right: 1.80 kW

Front right: 1.00 kW

Heavy duty cast iron pan stands Automatic electronic ignition

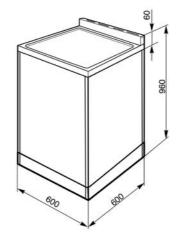
Safety valves Adaptable for LPG

Nominal power: 5.5 kW

Supply can vary depending on usage, please consult a qualified electrican for ampere requirement



KITC6X



SY6CPX9

PYROLYTIC

60cm, Symphony cooker with pyrolytic multifunction oven & CERAMIC HOB, FINGER FRIENDLY ST/STEEL



MAIN OVEN:

















Oven GROSS capacity: 79 litres
Oven NET capacity: 70 litres

Touch display Eclipse glass

Air cooling system
Closed door grilling
Quadruple glazed removable door

Removable inner door glass

Pyrolytic cleaning function

Metal side supports, 5 cooking levels

ACCESSORIES INCLUDED:

1 extra deep tray (40mm deep), 1 grill mesh, 2 chrome shelves, 1 set of partially extractable telescopic guides

Storage compartment beneath the oven Silver feet and black plinth provided

HOB:



4 high-light radiant zones Front left: Ø 120/210 mm, 0.75/2.20 kW Rear left: Ø 140 mm, 1.20 kW Rear right: Ø 265 X 170 mm, 2.20 kW Front right: Ø 180 mm, 1.80 kW

Nominal power: 10.4 kW

Supply can vary depending on usage, please consult a qualified electrician for ampere requirements





KITC6X

CONCERT

The Concert collection has a distinctive design with softly rounded top, flat cast iron pan stands, solid stylish doors, and Classic controls and handles.

These appliances are practical, easy to use and produce great results whilst looking good in your kitchen.



SUK92MX9-1

90cm, Concert, Dual Cavity Cooker with multifunction oven & GAS HOB, STAINLESS STEEL



MAIN OVEN:



7 functions Inc Circulaire element with fan Oven GROSS capacity: 79 litres Oven NET capacity: 70 litres

Digital electronic clock/programmer

Air cooling system Closed door grilling

Triple glazed removable door Removable inner door glass

Vapor clean function

Metal side supports, 5 cooking levels

AUXILIARY OVEN:





4 functions Inc Upper & lower element Oven GROSS capacity: 36 litres Oven NET capacity: 35 litres Air cooling system Closed door grilling Triple glazed removable door Removable inner door glass Metal side supports, 4 cooking levels

ACCESSORIES INCLUDED:

1 roasting/grill pan (20mm deep), 1 baking tray, 1 extra deep tray (40mm deep), 2 grill meshes, 2 chrome shelves, 1 set of partially extractable telescopic guides

Storage compartment beneath the oven St/steel feet and black plinth provided



SUK92P-9 Gloss Cream

NB: Available whilst stocks last

74

SUK92MBL9-1

90cm, Concert, Dual Cavity Cooker with multifunction oven & gas hob, Gloss black



HOB:



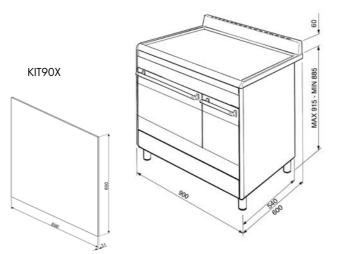
5 burners

Front left: Rapid 3.00 kW Rear left: 1.80 kW Centre: Ultra rapid 3.50 kW Rear right: 1.80 kW Front right: 1.00 kW Heavy duty cast iron pan stands Automatic electronic ignition

Safety valves Adaptable for LPG

Nominal power: 4.8 kW

Supply can vary depending on usage, please consult a qualified electrician for ampere requirement



NB: Height with plinth installed is fixed at 900mm

SUK92CBL9

90cm, Concert, Dual cavity cooker with multifunction oven &CERAMIC HOB, GLOSS BLACK



MAIN OVEN:



7 functions Inc Circulaire element with fan Oven GROSS capacity: 79 litres Oven NET capacity: 70 litres Digital electronic clock/programmer

Air cooling system Closed door grilling Triple glazed removable door Removable inner door glass Vapor clean function

Metal side supports, 5 cooking levels

AUXILIARY OVEN:



4 functions Inc Upper & lower element Oven GROSS capacity: 36 litres Oven NET capacity: 35 litres Air cooling system Closed door grilling Triple glazed removable door Removable inner door glass Metal side supports, 4 cooking levels

ACCESSORIES INCLUDED:

1 roasting/grill pan (20mm deep), 1 extra deep tray (40mm deep), 2 grill meshes, 2 chrome shelves, 1 baking tray,

Storage compartment beneath the oven Silver feet and black plinth provided

SUK92CMX9

90cm, Concert, Dual Cavity Cooker with multifunction oven & CERAMIC HOB, ST/STEEL



HOB:

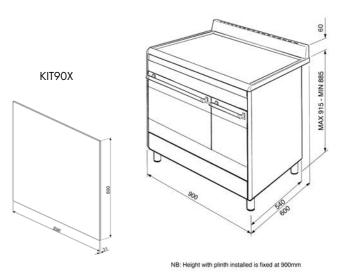


5 radiant 'high-light' zones Front left: Ø 140 mm, 1.20 kW Rear left: Ø 200 mm, 2.00 kW Centre: \emptyset 170 x 265 mm oval, 1.40 - 2.20 kW Rear right: Ø 120/210 mm, 0.7 - 2.00 kW Front right: Ø 140 mm, 1.20 kW Automatic safety cut-out

Nominal power: 14.1 kW

Supply can vary depending on usage, please consult a qualified electrician

for ampere requirement



SUK91MFX9

90cm, Concert, Cooker with multifunction oven & gas hob,



MAIN OVEN:



9 functions Inc Circulaire element with fan

Oven GROSS capacity: 129 litres
Oven NET capacity: 115 litres
Digital electronic clock/programmer
Double fan

Air cooling system Closed door grilling
Triple glazed removable door
Removable inner door glass Vapor clean function Metal side supports, 5 cooking levels

ACCESSORIES INCLUDED:

1 roasting/grill pan (20mm deep), 1 extra deep tray (40mm deep), 2 chrome shelves, 1 rotisserie kit

Storage compartment beneath the oven

HOB: SUK91MFX9 & SUK91MBL9



5 burners Front left: Rapid 2.90 kW Rear left: 1.80 kW Centre: Ultra rapid 4.00 kW

Rear right: 1.80 kW Front right: 1.00 kW Heavy duty cast iron pan stands

Automatic electronic ignition Safety valves Adaptable for LPG



SUK91MBL9 Gloss Black

SUK91CMX9

90cm, Concert, Cooker with multifunction oven & ceramic HOB, ST/STEEL



HOB: SY91CMX9

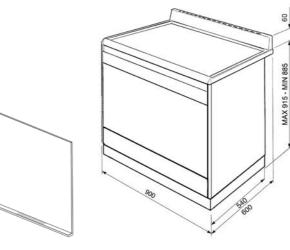


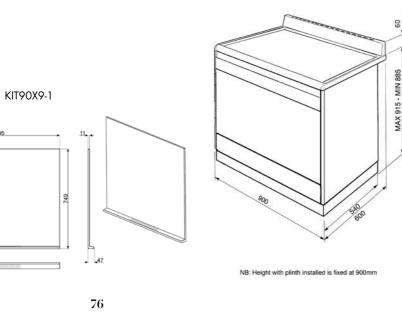
5 radiant 'high-light' zones Front left: Ø 140 mm, 1.20 kW Rear left: Ø 200 mm, 2.00 kW

Centre: Ø 170 x 265 mm oval, 1.40 - 2.20 kW Rear right: Ø 120/210 mm, 0.70 - 2.00 kW Front right: Ø 140 mm, 1.20 kW

Automatic safety cut-out

Nominal power: 3.2 kW (SUK91MFX9/MBL9), 11.8 kW (SUK91CMX9) Supply can vary depending on usage, please consult a qualified electrician for ampere requirement







SUK62MX8

60cm, Concert, cooker with double oven & Gas Hob, St/Steel



MAIN OVEN:













ૠ

Circulaire element with fan Oven GROSS capacity: 70 litres Oven NET capacity: 61 litres Digital electronic clock/programmer Air cooling system Double glazed removable door Removable inner door glass

Metal side supports, 4 cooking levels

AUXILIARY OVEN:









4 functions Inc Upper & lower element Oven GROSS capacity: 41 litres Oven NET capacity: 35 litres Air cooling system Closed door grilling Double glazed removable door Removable inner door glass Metal side supports, 2 cooking levels

ACCESSORIES INCLUDED:

2 extra deep trays (40mm deep), 2 grill meshes, 2 chrome shelves



SUK62MBL8 Gloss black

SUK62CMX8

60cm, Concert, Cooker with double oven & ceramic hob, St/



HOB: SUK62MX8 & SUK62MBL8



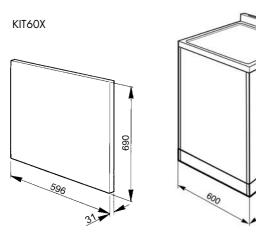
4 burners Front left: Ultra rapid 3.50 kW Rear left: 1.75 kW Rear right: 1.75 kW Front right: 1.00 kW Heavy duty cast iron pan stands Automatic electronic ignition Safety valves Adaptable for LPG

HOB: SUK62CMX8



4 radiant 'high-light' zones Front left: Ø 120 - 210mm, 0.75 - 1.45 kW Rear left: Ø 140mm, 1.20 kW Rear right: Ø 170 x 265mm oval, 2.20 kW Front right: Ø 180mm, 1.80 kW Automatic safety cut-out

Nominal power: 5.5 kW (SUK62MX8/MBL8), 12.90 kW (SUK62CMX8) Supply can vary depending on usage, please consult a qualified electrican for ampere requirement



SUK61PX8

60cm, Concert, cooker with multifunction pyrolytic oven & GAS HOB, ST/STEEL



MAIN OVEN:





10 functions Inc Circulaire element with fan Oven GROSS capacity: 79 litres Oven NET capacity: 70 litres Digital electronic clock/programmer Air cooling system

Closed door grilling Quadruple glazed removable door Removable inner door glass

Pyrolytic cleaning function Metal side supports, 5 cooking levels

ACCESSORIES INCLUDED: 1 roasting/grill pan (20mm deep), 1 extra deep tray (40mm deep), 1 grill mesh, 1 chrome shelf

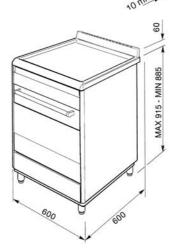
Storage compartment beneath the oven Silver feet & black plinth provided

HOB:



Front left: Ultra rapid 3.50 kW Rear left: 1.75 kW Rear right: 1.75 kW Front right: 1.00 kW Heavy duty cast iron pan stands Automatic electronic ignition Safety valves Adaptable for LPG

Nominal power: 3.0 kW 13 Amp power supply required



KIT60PX

NB: Height with plinth installed is fixed at 900mm

SUK61MX9

PYROLYTIC

60cm, Concert, Cooker with multifunction oven & gas hob,



MAIN OVEN:





6 functions inc Circulaire element with fan Oven GROSS capacity: 79 litres Oven NET capacity: 70 litres Digital electronic clock/programmer

Air cooling system Closed door grilling Triple glazed removable door

Removable inner door glass Vapor clean function

Metal side supports, 5 cooking levels

ACCESSORIES INCLUDED:

1 extra deep tray (40mm deep), 1 grill mesh, 1 chrome shelf

Storage compartment beneath the oven Silver feet & black plinth provided

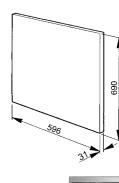
HOB:

79



Front left: Ultra rapid 3.50 kW Rear left: 1.75 kW Rear right: 1.75 kW Front right: 1.00 kW Heavy duty cast iron pan stands Automatic electronic ignition Safety valves Adaptable for LPG

Nominal power: 2.90 kW 13 Amp power supply required



KIT60X



SUK61MBL9 Black

GC120

CAST IRON RIBBED GRIDDLE



The GC120 can replaced a pan stand on Opera 120cm & 150cm dual fuel range cookers to provide a griddle plate.



CAST IRON RIBBED GRIDDLE



CAST IRON RIBBED GRIDDLE



The BGTR4110 can replace a pan stand on 110cm Victoria or Symphony cookers with gas hob tops. Also available BGTR9 for 90cm and 100cm Victoria cookers.



Refractory pizza stone with handles suitable for use with ovens where the bottom of the cavity is embossed.



Rectangular pizza stone without handles for 60cm cookers. Also available **PPR9** for 90cm cookers.



Pizza shovel with fold away handle.

TPKX

TEPPANYAKI GRILL PLATE



Stainless Steel grill plate designed for cooking Teppanyaki dishes. Suitable for all **Opera** cookers with gas hob tops.

TPKCPF9

cookers.

TEPPANYAKI GRILL PLATE



The BGCPF9 can replace a pan stand on 90cm

Portofino range cookers with gas hob top. Also

available BG6090-1 Suitable for Blenheim

Stainless Steel and cast iron grill plate designed for cooking Teppanyaki dishes. Suitable for 90cm **Portofino** cookers with gas hob tops.

♥ TPKTR

TEPPANYAKI GRILL PLATE



Stainless Steel and cast iron grill plate designed for cooking Teppanyaki dishes. Suitable for Victoria cookers. Also available PPX6090-1 Suitable for Blenheim and Burghley cookers.

GTA-6

PRTX

PIZZA STONE WITH HANDLES

3 LEVEL TELESCOPIC SHELF SET



Telescopic shelf set with 3 levels suitable for use with A3-81 and A5-81 (left oven only).

GT1T-2

PPR2

UNIVERSAL PIZZA STONE

PAIR OF FULLY EXTRACTABLE TELESCOPIC GUIDES (1 LEVEL)



Pair of fully extractable telescopic guides suitable for use on some ovens with metal side supports. Also available GT1P-2 - Pair of partially extractable telescopic guides (1 level).

PR7A2

PALPZ

PIZZA SHOVEL

PLATE WARMING RACK



The PR7A2 is a chrome 7-plate warming rack which fits the small oven in the A2 and SUK92 range cooker.

TBX6090

TEPPANYAKI GRILL PLATE



The TBX6090 is a Stainless Steel grill plate, designed for cooking Teppanyaki dishes. Suitable for Symphony and Concert cookers with cast iron pan stands.

WOKGHU

CAST IRON WOK SUPPORT



The WOKGHU offers additional stability when using a wok. Suitable for most cookers.

80

KIT1TR41N

KIT1TR103

KIT1TR9X

110CM TRADITIONAL SPLASHBACK


100CM TRADITIONAL SPLASHBACK

90CM TRADITIONAL SPLASHBACK



110cm splashback for TR4110 cookers, Black. Also available in Stainless Steel - KIT1TR41X.







100cm splashback for TR103 cookers, Black.



90cm splashback for TR93 cookers, Stainless steel. Also available in Black - KIT1TR9N.

GLASS SPLASHBACKS

A number of eye-catching glass splashbacks are included in the Smeg range, that are available in a wide choice of inspiring colours and sizes to enhance the diverse range of appliances.

Splashbacks are a practical addition to any kitchen as they are easy to clean, with no grout lines to collect dirt or grease. They are also a very cost effective alternative to tiles that are simple and easy to install and result in a smooth and seamless finish.

The table shows the various colours and dimensions available.

SPLASHBACKS								
DIMENSIONS	60см W x 75см Н	75см W x 75см Н	90см W x 75см H	100cm W x 75cm H	110см W x 75см Н			
Glass colour	MODELS Nos	MODELS Nos	MODELS Nos	MODELS Nos	MODELS N°s			
BLACK	SPG6075NE		SPG9075NE	SPG10075NE	SPG110NE			
CREAM	SPG6075P		SPG9075P	SPG10075P	SPG110P			
RED	SPG6075R		SPG9075R					
PASTEL BLUE	SPG6075AZ		SPG9075AZ					
LIME	SPG6075VE		SPG9075VE					
SILVER	SPG6075S	SPG7575S	SPG9075S					

NB: Red, pastel blue, lime and silver glass splashbacks shown in the table above will only be available whilst stocks last.



KT110BLE KIT1TR41N TR4110GR

MICROWAVES

The first of its kind, the Smeg freestanding microwave offers elegant design and outstanding performance.

Inverter technology provides great time and energy savings.



MOE34CXIUK

COMBINATION MICROWAVE OVEN WITH INVERTER TECHNOLOGY, ST/STEEL

















10 functions 10 automatic programmes 40 preset recipes

Inverter technology Electronic timer Tilting Grill Grill: 1100 W

Microwave Output Power: $1100 \ W$

St/Steel interior

Combination Microwave

Air cooling system

Automatic calculation of defrosting by time or weight Child Safety Lock

STANDARD ACCESSORIES:

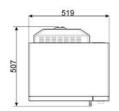
For a full list of accessories included please see www.smeguk.com

GROSS capacity: 35 litres NET capacity: 34 litres

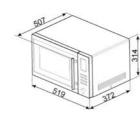
INVERTER TECHNOLOGY

This microwave uses Inverter technology which provides continuous and precise emissions of microwaves, so it is possible to cook and defrost food in a more gradual and consistent way, producing a difference you can really

Non-inverter microwaves use pulsing power control which turns the microwaves on-off, whilst Inverter technology provides continuous microwaves at precise temperatures so there are no abrupt temperature peaks, more are no abrupt temperature peaks, more accurate temperature control is possible, and taste, nutrients and vitamins are well preserved. The continuous flow of microwaves (at a precise power level) speeds up cooking, defrosting and re-heating programmes, making this microwave approximately 30% quicker than a standard one.









HOODS

Hoods play an important role in the kitchen, both aesthetic and functional. Designed to offer the best combination of style and performance, Smeg hoods reflect the elegance of all Smeg aesthetic lines.



AESTHETIC RANGE unique styles

Smeg hoods are reliable and functional and are available in a variety of finishes and styles, a selection of which have been shown in this brochure, designed to co-ordinate with your Smeg cooker as well as other appliances within the Smeg range. For the full range visit www.smeguk.com





VICTORIA



RETRO

FEATURES AT A GLANCE

interpreting needs

At the design stage, attention to detail in terms of style is combined with technical development which ensures that Smeg hoods will operate as quietly as possible, whilst achieving excellent extraction performances.



All Smeg hoods now include energy efficient LED lights. These lights are long lasting, save money and perfectly illuminate the work surface below. They can be switched on regardless of the fans, and used simply to create ambience lighting in the kitchen.

A large number of hoods in the range have an energy efficiency class of A+.



AUTOMATIC SWITCH-OFF

the lights, after a predefined extraction is required. time, during which the hood keeps on puritying the air until it turns off automatically



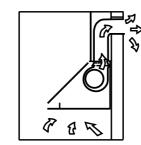
TURBO FUNCTION



WARNING LIGHTS

A special setting switches Intensive/Turbo setting is Warning lights let you know off both the extraction and available when extra fast when filters need to be

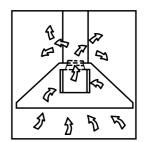
Most Smeg hoods can operate in either a ducted or recirculation mode. The best extraction performance is achieved in the ducted mode, the preferred choice wherever possible.



DUCTED HOOD

Extracts the cooking fumes and expels them outside, using a vent kit (available as an accessory). The diameter of the ducting hose should match the vent outlet of the hood.


Further information on vent kits can be found in the Glossary section.



RECIRCULATED HOOD

Extracts the cooking fumes and passes them through active charcoal filters (available as an accessory), recirculating the cleaned air back into the room.

100CM, OPERA, CHIMNEY HOOD, STAINLESS STEEL

















No. of speeds	I	II	III	INT
Extraction rate IEC 61591	288	421	630	<i>7</i> 81
Noise level IEC 60704-2-13	48	63	67	72

1 high performance motor, 275W

2 controls

INT

792

72

3 speeds, plus intensive

2 x 1W LED lights

3 st/steel grease filters (dishwasher safe)

Internal re-circulation possible Vent outlet Ø 150 mm Nominal power: 277W

Min clearance required when installing above electric hobs: 650mm Min clearance required when installing above gas hobs: 750mm

Fluid dynamic efficiency class: A Grease filtering efficiency class: C Lighting efficiency class: A

OPTIONAL EXTRAS

Charcoal filter: FLT6

93





KD120HXE

120CM, OPERA, CHIMNEY HOOD, STAINLESS STEEL

No. of speeds	I	II	III	INT
Extraction rate IEC 61591	292	415	626	787
Noise level IEC 60704-2-13	49	58	67	72

1 high performance motor, 275W

2 controls

3 speeds, plus intensive

A* [:::] (i) ['i':

4 x 1W LED lights 5 st/steel grease filters (dishwasher safe)

Internal re-circulation possible Vent outlet Ø 150 mm Nominal power: 279W

Min clearance required when installing above electric hobs: 650mm Min clearance required when installing above gas hobs: 750mm

Fluid dynamic efficiency class: A Grease filtering efficiency class: D Lighting efficiency class: A

OPTIONAL EXTRAS:

Charcoal filter: FLT6

No. of speeds	ı	II	III	INI
Extraction rate IEC 61591	287	389	606	777
Noise level IEC 60704-2-13	49	58	67	73

1 high performance motor, 275W

2 controls

3 speeds, plus intensive

4 x 4W LED lights

4 st/steel grease filters (dishwasher safe)


Internal re-circulation possible Vent outlet Ø 150 mm Nominal power: 179W

Min clearance required when installing above electric hobs: 650mm Min clearance required when installing above gas hobs: 650mm

Fluid dynamic efficiency class: A Grease filtering efficiency class: D Lighting efficiency class: A

OPTIONAL EXTRAS:

Charcoal filter: FLT6



1 high performance motor, 275W

2 controls

3 speeds, plus intensive

2 x 1W LED lights

3 st/steel grease filters (dishwasher safe) Internal re-circulation possible

Vent outlet Ø 150 mm Nominal power: 277W

Min clearance required when installing above electric hobs: 650mm Min clearance required when installing above gas hobs: 750mm

431

58

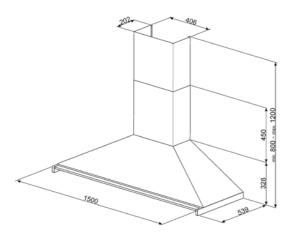
639

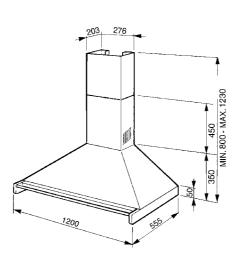
67

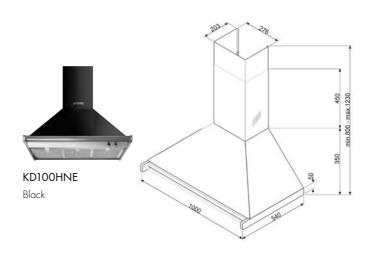
Fluid dynamic efficiency class: A Grease filtering efficiency class: D Lighting efficiency class: A

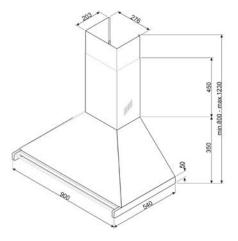
OPTIONAL EXTRAS

Charcoal filter: FLT6











120CM, PORTOFINO, CHIMNEY HOOD, TURQUOISE





No. of speeds	I	II	III	INT
Extraction rate IEC 61591	287	389	606	777
Noise level IEC 60704-2-13	49	58	67	73

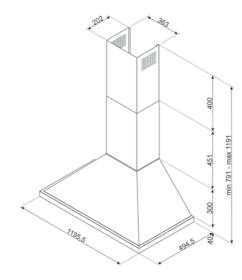
1 high performance motor, 275W 2 controls 3 speeds, plus intensive 4 x 4W LED lights 4 st/steel grease filters Internal re-circulation possible Vent outlet Ø 150 mm Nominal power: 280W

Min clearance required when installing above electric hobs: 650mm Min clearance required when installing above gas hobs: 650mm

Fluid dynamic efficiency class: A Grease filtering efficiency class: D Lighting efficiency class: A

OPTIONAL EXTRAS:

Charcoal filter: FLT6





WHITE



STAINLESS STEEL





KPF12RD

RED



BLACK







90CM, PORTOFINO, CHIMNEY HOOD, RED





No. of speeds	I	II	III	INT
Extraction rate IEC 61591	288	421	630	781
Noise level IEC 60704-2-13	48	63	67	72

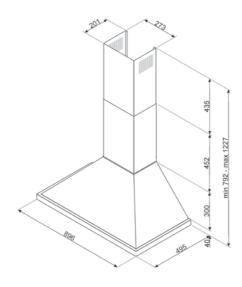
1 high performance motor, 275W 2 controls
3 speeds, plus intensive
2 x 2W LED lights
3 st/steel grease filters
Internal re-circulation possible
Vent outlet Ø 150 mm
Nominal power: 277W

Min clearance required when installing above electric hobs: 650mm Min clearance required when installing above gas hobs: 750mm

Fluid dynamic efficiency class: A Grease fillering efficiency class: C Lighting efficiency class: A

OPTIONAL EXTRAS:

Charcoal filter: FLT6











KPF9AN



BLACK



KT110BLE

110CM, VICTORIA, CHIMNEY HOOD, GLOSS BLACK



100CM, VICTORIA, CHIMNEY HOOD, GLOSS CREAM





No. of speeds	I	II	III	INT
Extraction rate IEC 61591	326	439	554	784
Noise level IEC 60704-2-13	49	57	63	71

1 high performance motor, 275W

2 controls

3 speeds, plus intensive

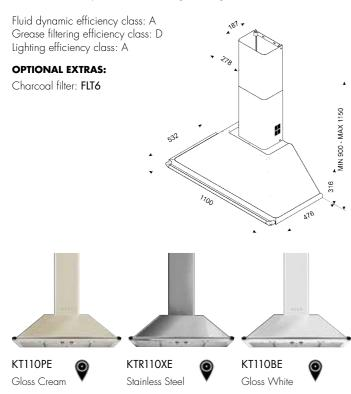
2 x 1W LED lights

4 aluminium grease filters

Internal re-circulation possible Vent outlet Ø 150 mm

Nominal power: 278W

Min clearance required when installing above electric hobs: 650mm Min clearance required when installing above gas hobs: 750mm





No. of speeds	I	II	III	
Extraction rate IEC 61591	334	424	606	

58

INT 787

73

1 high performance motor, 275W

Noise level IEC 60704-2-13 51

2 controls

3 speeds, plus intensive

A ### (i) ""

2 x 2W LED lights

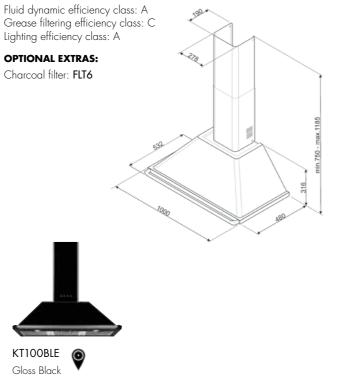
3 aluminium grease filters

Internal re-circulation possible

Vent outlet Ø 150 mm

Nominal power: 277W

Min clearance required when installing above electric hobs: 650mm Min clearance required when installing above gas hobs: 750mm





90CM, VICTORIA, CHIMNEY HOOD, STAINLESS STEEL





No. of speeds	I	II	III	INT
Extraction rate IEC 61591	334	439	567	788
Noise level IEC 60704-2-13	49	57	61	69

1 high performance motor, 275W

2 controls

3 speeds, plus intensive 2 x 1 W LED lights

3 aluminium grease filters

Internal re-circulation possible Vent outlet Ø 150 mm

Nominal power: 278W

Min clearance required when installing above electric hobs: 650mm Min clearance required when installing above gas hobs: 750mm

Fluid dynamic efficiency class: A Grease filtering efficiency class: C Lighting efficiency class: A

OPTIONAL EXTRAS:

Charcoal filter: FLT6



NB: Available whilst

stocks last





No. of speeds	I	II	III	INT
Extraction rate IEC 61591	333	477	649	797
Noise level IEC 60704-2-13	50	59	67	72

RECIRCULATION MODE ONLY

1 high performance motor, 280W Electronic buttons

3 speeds, plus intensive

2 x 1W LED lights

3 st/steel grease filters (dishwasher safe) Charcoal filters included

Filter cleaning/replacement indicator Internal recirculation only

Remote control included

Nominal power: 282W

Min clearance required when installing above electric hobs: 650mm Min clearance required when installing above gas hobs: 650mm

Fluid dynamic efficiency class: A Grease filtering efficiency class: E Lighting efficiency class: A

OPTIONAL EXTRAS:

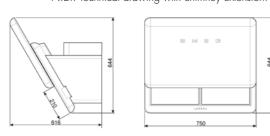
Charcoal filter: FLTSI

CHIMNEY EXTENSIONS CAN BE PURCHASED FOR AESTHETIC REASONS ONLY:

KITCMNFABBL (KFAB75BL, BLACK) KITCMNFABCR (KFAB75CR, CREAM) KITCMNFABRD (KFAB75RD, RED) KITCMNFABWH (KFAB75WH, WHITE)



N.B.: Technical drawing with chimney extension.



N.B.: Technical drawing without chimney extension.

KFAB75WH

KFAB75CR

75CM, 50'S RETO STYLE, ANGLED CHIMNEY HOOD, GLOSS WHITE

75CM, 50'S RETO STYLE, ANGLED CHIMNEY HOOD, GLOSS CREAM

5 M F F



KFAB75UJ

75CM, 50'S RETO STYLE, ANGLED CHIMNEY HOOD, SPECIAL EDITION UNION JACK



KS110BLE

110CM, SYMPHONY, CHIMNEY HOOD, GLOSS BLACK





KS110XE





No. of speeds	I	II	III	INT
Extraction rate IEC 61591	295	395	513	702
Noise level IEC 60704-2-13	51	58	64	72

1 high performance motor, 275W Electronic controls
3 speeds, plus intensive
2 x 1W LED lights

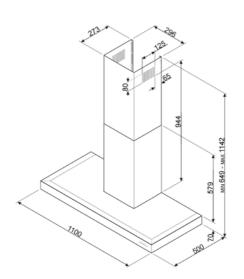
2 x 1W LED lights
3 aluminium grease filters
Automatic switch off (10 minute timer) for each speed
Filter cleaning/replacement indicator
Internal re-circulation possible
Vent outlet Ø 150 mm
Nominal power: 278W

Min clearance required when installing above electric hobs: 650mm Min clearance required when installing above gas hobs: 750mm

Fluid dynamic efficiency class: B Grease filtering efficiency class: C Lighting efficiency class: A

OPTIONAL EXTRAS:

Charcoal filter: FLT4





KSED65XE

KSED95NEE





No. of speeds	1	II	III
Extraction rate IEC 61591	328	420	588
Noise level IEC 60704-2-13	50	57	65

1 high performance motor, 200W Slider controls 3 speeds 2 x 1W LED lights 3 aluminium grease filters Internal re-circulation possible

Vent outlet Ø 150 mm Nominal power: 202W

Min clearance required when installing above electric hobs: 650mm Min clearance required when installing above gas hobs: 750mm

Fluid dynamic efficiency class: B Grease filtering efficiency class: D Lighting efficiency class: A

OPTIONAL EXTRAS:

Charcoal filter: FLT6



KSED95XE

KSED95PE Stainless Steel Gloss Cream

NB: Available whilst stocks last



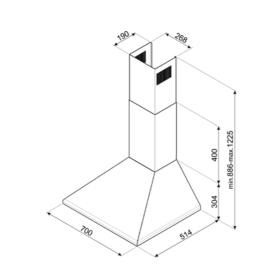


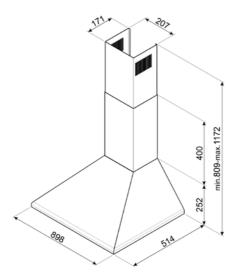
KSED75XE

KSED75XE

70CM, CHIMNEY HOOD, STAINLESS STEEL

No. of speeds	I	II	III
Extraction rate IEC 61591	351	420	635
Noise level IEC 60704-2-13	53	57	67







В	### P*Ö*	
	No of speeds	

No. of speeds	l	II	III
Extraction rate IEC 61591	351	420	635
Noise level IEC 60704-2-13	53	57	67

1 high performance motor, 200W Slider controls 3 speeds 2 x 1W LED lights 2 aluminium grease filters Internal re-circulation possible Vent outlet Ø 150 mm

Nominal power: 202W

Min clearance required when installing above electric hobs: 650mm Min clearance required when installing above gas hobs: 750mm

Fluid dynamic efficiency class: B Grease filtering efficiency class: D Lighting efficiency class: A

OPTIONAL EXTRAS:

Charcoal filter: FLT6



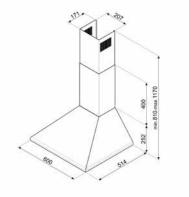
KSED65PE Gloss Cream



KSED65NEE Gloss Black



KSED65BE White



KSED95NEE

KSED95XE

KSED95PE

104

REFRIGERATION

All Smeg fridges are designed to enhance the environment they inhabit. Their lines, colours and materials blend beautifully with other furniture, lending a touch of style and prestige.



SMEG REFRIGERATION

exuding technology and style

Smeg fridges are more than just a commodity, freestanding refrigeration models are available in a vast range of styles, from contemporary stainless steel to bold retro aesthetics. They bring originality and personality to make a statement in any kitchen.





UNMISTAKABLE DESIGN

fabulous 50's retro style

The iconic Smeg FAB refrigeration range combines good looks with high-performance technology. With beautiful bold finishes and soft round curves reminiscent of 1950's retro design, there are many colour options; choose from delicate pastel hues, striking bold colours or unique special edition designs. Six size options are available, from the ultra spacious FAB50 down to the petite proportions of the FAB5 minibar.



NEW SPECIAL EDITIONS

A number of FAB28 special edition models have been added to the range in **Ruby Red**, **Taupe** and **Emerald Green** colourways. Each has an exquisite "soft touch" feel.

Smeg's latest collaboration is with **Disney**, celebrating **Mickey Mouse's 90th anniversary** with the creation of a special edition FAB28 with Disney's most iconic character proudly displayed on the front. This is the 2nd design of its kind, following the success of the 90 limited edition pieces launched in 2018.



SUPERB CRAFTSMANSHIP

attention to details

The FAB32, FAB30, FAB28 and even FAB5 refrigeration ranges have all been transformed internally with many improvements.



LED INTERIOR LIGHTING

Bright LED light strips have



NEW FINISHES

Chrome finishes have been applied to balcony doors, shelves, and drawers, providing a premium



POWER SAVING MODE

The FAB32's feature a new

digital electronic control

panel with crisp white LED's

been applied to both sides of the fridge to provide optimal illumination and total visibility of the interior. These are more energy efficient and longer lasting than traditional



LIFE PLUS DRAWER

The addition of a life plus 0°C drawer, provides a compartment for preserving perishable foods for longer such as fish, cheese and meat, at a controlled temperature of 0°C, helping to reduce food waste.

Both the life plus O°C drawer and the fruit and vegetable drawer are secured on telescopic rails, allowing the drawers to slide in and out with ease, useful when needing to add or remove



create this effect.

NATURAL PLUS BLU

NATURAL PLUS

The unique lighting system increases the storage time of _ fruits and vegetables.

ICE MAKER

Very useful for creating ice cubes for everyday drinks or parties. Most models with icemakers are manual, however the FQ60X2PEAI has an automatic icemaker, requiring no plumbing!



EXTENDING REFRIGERATION SPACE

ingenious storage solutions

Large capacity refrigerators are often in demand in today's busy world. Smeg offers French door or extra wide styles with plenty of storage. Some individual models can even be positioned side by side to



LIFE PLUS DRAWERS

୍ଦ୍ର ©℃

Kept within the controlled temperature of 0°C, perishable foods can be preserved for longer.



MULTIZONE

-This interchangeable compartment can be used as either a fridge or freezer.





Both drawers are equipped with dividers to assist in the organisation of the food, so their contents are displayed at a





The freezer includes a manual ice making facility, however on the FQ60X2PEAI it is automatic, so no plumbing is required!

по

TAILOR-MADE PROFESSIONAL CONSERVATION

a wine enthusiasts dream

Smeg presents wine coolers developed for conserving fine wines and impressing guests. Equipped with spacious shelves finished in untreated wood, they store different shapes and sizes of bottles, from classic Bordeaux blends to Magnums.



PERFECT PRESERVATION

Smeg wine coolers are finished with UV ray resistant glass which protect against harmful UV rays that can damage the quality of the wine. This together with a motor/compressor designed with particular care, preserves bottles from harmful vibrations and ensures they remain completely still.

MAXIMUM CAPACITY

The SCV115A/AS shown on the right can hold up to 197 standard 75cl bottles, with some shelves removed, and bottles stored facing front and back.

The WF366RDX wine cooler shown on the left features a versatile Multizone compartment underneath. This interchangeable section can be used as a freezer, fridge or 0°C compartment depending on your storage needs.

This luxury wine cooler can be easily combined with a luxury refrigerator by using a linking kit (REFLKA1).

THE PROPERTY OF THE PROPERTY O

CONTROLS ON THE EXTERIOR

You can set the temperature without opening the door on the SCV115A, preventing changes in the internal temperature.



a beautiful collaboration between two Italian style icons











The Smeg500 is more than just a fridge, its unique style combines good looks with high performance technology. An extraordinary refrigerator for the homes of avid collectors, or a fashionable lounge bar perfect for serving drinks.



пЗ

FAB50RPB

50'S RETRO STYLE, REFRIGERATOR-FREEZER, PASTEL BLUE















Gross capacity: 467 litres Right hand hinged Noise level: 44 dB(A) re 1 pW

REFRIGERATOR:

Fresh food capacity: 343 litres Automatic defrost LED interior lighting 1 life plus zone 0°C drawer 3 adjustable glass shelves 1 fixed glass shelf

2 fruit and vegetable drawers

Comprehensive door storage Also includes 2 x egg holders, 1 small and 1 large storage box

FREEZER:

Frozen food capacity: 97 litres Internal manual ice maker

Fast freezing compartment LED light in freezer Completely frost free

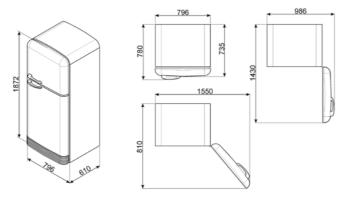
Annual energy consumption: 300 KWh Climatic class: N-T

Freezing capacity: 5.5 Kg/h Thaw time: 10 hrs

Metal backpanel material: Flame retardant Polypropylene & Aluminium foil

All codes shown are right hand hinged. For the left hand hinged version replace "R" in the code with "L". ie FAB50LPB







114



FAB50RRD Red



FAB50RBL Black



FAB50RSV Silver



FAB50RPG Pastel green



п5

FAB50RCR Cream



FAB50RWH White

FAB32RCR3UK

50'S RETRO STYLE, REFRIGERATOR-FREEZER, CREAM





Gross capacity: 350 litres Power saving mode Right hand hinged Noise level: 37 dB(A) re 1 pW

REFRIGERATOR:

Fresh food capacity: 234 litres Automatic defrost LED interior lighting 2 adjustable glass shelves 1 fixed glass shelf

1 Life plus zone 0°C drawer

1 fruit and vegetable drawer

Comprehensive door storage

FREEZER:

Frozen food capacity: 97 litres 3 drawers Fast freezing compartment Completely frost free

Annual energy consumption: 178 KWh Climatic class: SN-T

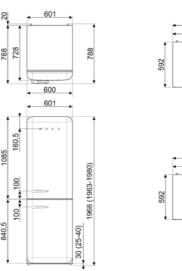
Freezing capacity: 6kg/24h Thaw time: 40 hrs

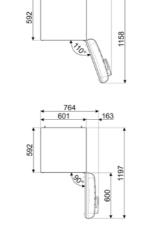
Metal backpanel material: Flame retardant Polypropylene & Aluminium foil

All codes shown are right hand hinged. For the left hand hinged version replace "R" in the code with "L". ie FAB32LCR3UK

NB: All products will come with a UK plug even when the code does not include ÚK












FAB32RRD3UK Red



FAB32RBL3UK Black



White



FAB32RPK3UK Pink



FAB32RPG3UK Pastel green



Pastel blue



FAB32RLI3 Lime Green *right hand version only

FAB30RBL3UK









FAB30RPG3UK Pastel green



FAB30ROR3 Orange



Blue *right hand version only

FAB30RWH3UK 50'S RETRO STYLE, REFRIGERATOR-FREEZER, WHITE













Gross capacity: 298 litres Right hand hinged Noise level: 31 dB(A) re 1 pW

REFRIGERATOR: Fresh food capacity: 222 litres

Automatic defrost LED interior lighting 2 adjustable glass shelves 1 fixed glass shelf 1 life plus zone 0°C drawer 1 fruit and vegetable drawer

Comprehensive door storage FREEZER:

1 fixed wire shelf

Frozen food capacity: 72 litres

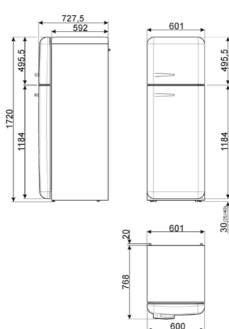
Annual energy consumption: 156 KWh Climatic class: SN-T

Freezing capacity: 4 Kg/h Thaw time: 30 hrs

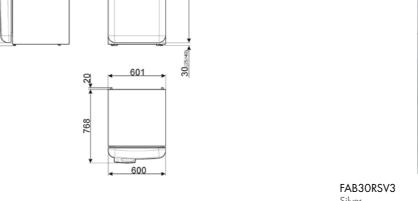
Metal backpanel material: Flame retardant Polypropylene & Aluminium foil

All codes shown are right hand hinged. For the left hand hinged version replace "R" in the code with "L". ie FAB30LWH3UK

NB: All products will come with a UK plug even when the code does not include UK



When positioning these appliances adjacent to a wall or kitchen unit a gap of 175mm must be left on the hinged side of the product to allow the door to open



FAB30RRD3UK

FAB30RPB3UK

Pastel blue

FAB30RLI3

Lime Green *right hand version only

Red

118

п9













Gross capacity: 281 litres Right hand hinged Noise level: 38 dB(A) re 1 pW

REFRIGERATOR:

Fresh food capacity: 244 litres Automatic defrost LED interior lighting 2 adjustable glass shelves 1 fixed glass shelf

1 life plus zone 0°C drawer

1 fruit and vegetable drawer with humidity controls Comprehensive door storage

ICE BOX:

Frozen food capacity: 26 litres

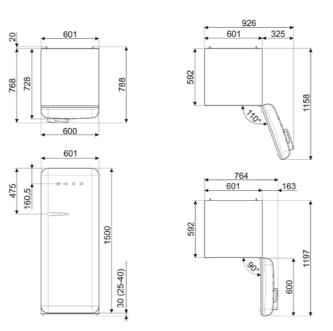
Annual energy consumption: 139 KWh Climatic class: SN-T Freezing capacity: 2kg/24h Thaw time: 12 hrs

Metal backpanel material: Flame retardant Polypropylene & Aluminium foil

All codes shown are right hand hinged. For the left hand hinged version replace "R" in the code with "L". ie FAB28LRD3UK

NB: All products will come with a UK plug even when the code does not include ÚK





When positioning these appliances adjacent to a wall or kitchen unit a gap of 175mm must be left on the hinged side of the product to allow the door to open.

120



FAB28RCR3UK Cream



FAB28RPG3UK Pastel green



FAB28RSV3UK



FAB28ROR3 Orange



FAB28RPB3UK Pastel blue



FAB28RYW3UK Yellow



FAB28RBL3UK



FAB28RBE3 Blue *right hand version only



FAB28RWH3UK White

FAB28RPK3UK

Pink



FAB28RLI3 Lime Green *right hand version only

FAB28RDRB3

50'S RETRO STYLE, REFRIGERATOR WITH ICE COMPARTMENT, RUBY RED, SPECIAL EDITION



50'S RETRO STYLE, REFRIGERATOR WITH ICE COMPARTMENT, EMERALD GREEN, SPECIAL EDITION



50'S RETRO STYLE, REFRIGERATOR WITH ICE COMPARTMENT, BLACKBOARD,



50'S RETRO STYLE, REFRIGERATOR WITH ICE COMPARTMENT, UNION JACK, SPECIAL EDITION











Gross capacity: 281 litres Right hand hinged "Soft touch" exterior

Noise level: 38 dB(A) re 1 pW

REFRIGERATOR:

Fresh food capacity: 244 litres Automatic defrost

LED interior lighting

2 adjustable glass shelves 1 fixed glass shelf

1 life plus zone 0°C drawer

1 fruit and vegetable drawer with humidity controls

Comprehensive door storage

ICE BOX:

Frozen food capacity: 26 litres

Annual energy consumption: 139 KWh Climatic class: SN-T

Freezing capacity: 2 Kg/h Thaw time: 12 hrs

Metal backpanel material: Flame retardant Polypropylene & Aluminium foil

NB: All products will come with a UK plug even when the code does not include ÜK





122

50'S RETRO STYLE, REFRIGERATOR WITH ICE COMPARTMENT, TAUPE, SPECIAL EDITION









Gross capacity: 281 litres Right hand hinged Noise level: 38 dB(A) re 1 pW

REFRIGERATOR:

Fresh food capacity: 244 litres Automatic defrost LED interior lighting 2 adjustable glass shelves 1 fixed glass shelf

1 life plus zone 0°C drawer

1 fruit and vegetable drawer with humidity controls Comprehensive door storage

ICE BOX:

Frozen food capacity: 26 litres

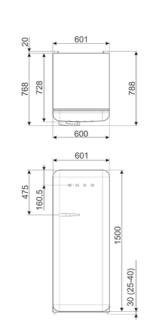
Annual energy consumption: 139 KWh Climatic class: SN-T Freezing capacity: 2kg/24h Thaw time: 12 hrs

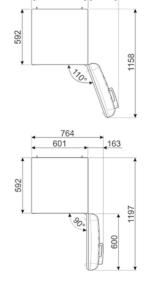
Also available with left hand hinge: FAB28LDUJ3UK Union Jack

Metal backpanel material: Flame retardant Polypropylene & Aluminium foil

NB: All products will come with a UK plug even when the code does not include ÜK







When positioning these appliances adjacent to a wall or kitchen unit a gap of 175mm must be left on the hinged side of the product to allow the door to open.

FAB28RDMM4

50'S RETRO STYLE, REFRIGERATOR WITH ICE COMPARTMENT, MICKEY MOUSE, SPECIAL EDITION















Gross capacity: 281 litres Right hand hinged Noise level: 38 dB(A) re 1 pW

REFRIGERATOR:

Fresh food capacity: 244 litres Automatic defrost LED interior lighting
2 adjustable glass shelves
1 fixed glass shelf
1 life plus zone 0°C drawer

1 fruit and vegetable drawer with humidity controls Comprehensive door storage

ICE BOX:

Frozen food capacity: 26 litres

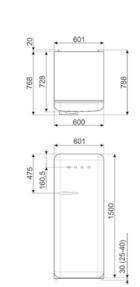
Annual energy consumption: 139 KWh Climatic class: SN-T

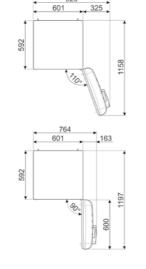
Freezing capacity: 2kg/24h

Thaw time: 12 hrs


Metal backpanel material: Flame retardant Polypropylene & Aluminium foil

NB: All products will come with a UK plug even when the code does not include ÜK





When positioning these appliances adjacent to a wall or kitchen unit a gap of 175mm must be left on the hinged side of the product to allow the door















FAB28RDMM4

FAB10RDUJ2

50'S RETRO STYLE, REFRIGERATOR WITH ICE COMPARTMENT, UNION JACK, SPECIAL EDITION





Gross capacity: 118 litres Right hand hinged Noise level: 37 dB(A) re 1 pW

REFRIGERATOR:

Fresh food capacity: 101 litres Automatic defrost LED interior lighting 2 adjustable glass shelves 1 fruit and vegetable drawer Comprehensive door storage

ICE BOX:

Frozen food capacity: 13 litres

Annual energy consumption: 139 KWh Climatic class: SN-T Freezing capacity: 2 Kg/h Thaw time: 8 hrs

Metal backpanel material: Flame retardant Aluminium foil

All codes shown are right hand hinged. For the left hand hinged version replace "R" in the code with "L". ie FAB10LDUJ2











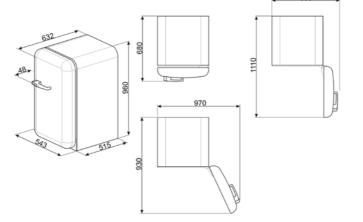




FAB10RCR2 Cream

FAB10RPB2 Pastel blue

FAB10RPG2 Pastel green



When positioning these appliances adjacent to a wall or kitchen unit a gap of 175mm must be left on the hinged side of the product to allow the door to open.



FAB10RWH2 White

FAB5RCR3

50'S RETRO STYLE, MINI BAR REFRIGERATOR-CELLAR, CREAM





Gross capacity: 38 litres Right hand hinged Optional Smart System for Hotel version Noise level: 40 dB(A) re 1 pW

REFRIGERATOR:

Net capacity: 34 litres Automatic defrost LED interior lighting 2 adjustable glass shelves

Door storage: 1 balcony shelf, 1 bottle shelf

Annual energy consumption: 54 KWh Climatic class: SN-T

All codes shown are right hand hinged. For the left hand hinged version replace "R" in the code with "L". ie FAB5LCR3 $\,$

Metal backpanel material: Flame retardant Metal





Silver





White

FAB5RPK3

Pink









FAB5RRD3

Red







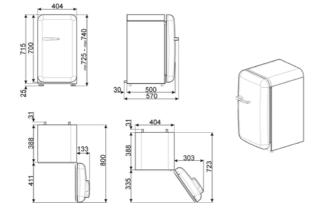
FAB5RDUJ3 Union Jack, Special edition



FAB5RGO3 Gold

FAB5RPG3

Pastel green



When positioning these appliances adjacent to a wall or kitchen unit a gap of 175mm must be left on the hinged side of the product to allow the door to open.

128

DRINKS CHILLER IN FIAT 500 RETRO DESIGN, GREEN

SMEG500B

WHITE

SMEG500BL

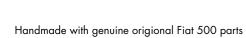
BLUE











Functioning headlamps
Noise level: 37 dB(A) re 1 pW

REFRIGERATOR:

Net capacity: 100 litres Automatic defrost LED interior lighting
Open/close with 2 sliding doors (low emission glass)
3 x removable bottle holders
1 x removable shelf for canned drinks

Annual energy consumption: 109 KWh Climatic class: ST

DIMENSIONS:

H 83 X W 125 X D 80cm Maximum height with bonnet open at 80 dgrees, 150cm

Metal backpanel material: Flame retardant Metal

NB: These products are only available via special order







SMEG500R





YELLOW



.



NO FROST





Power saving mode

Right hand hinged Noise level: 42 dB(A) re 1 pW

Multizone compartment can used as a freezer or a fridge

REFRIGERATOR:

Fresh food capacity: 396 litres Automatic defrost LED interior lighting 3 adjustable glass shelves 1 fixed glass shelf

1 fruit and vegetable drawer

1 life plus zone 0°C drawer Comprehensive door storage

FREEZER/MULTIZONE:

Compartment can be used as a freezer or fridge. Frozen food capacity: 104 litres 2 drawers

Automatic ice maker

LED internal lighting Completely No Frost

Annual energy consumption: 382 KWh Climatic class: SN-T

Freezing capacity: 15 Kg/h Thaw time: 18 hrs

Metal backpanel material: Flame retardant Metal

RF396LSIX

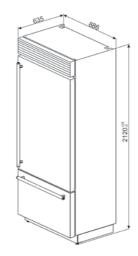
Left hand hinged



OPTIONAL EXTRAS

REFLK6090 Grill & plinth kit for combining wine cooler WF366 + refrigerator RF396

REFLKA1 Linking kit for combining wine cooler WF366 + refrigerator RF396 or RF376



RF376RSIX

LUXURY, REFRIGERATOR-FREEZER, STAINLESS STEEL





















REFRIGERATOR:

Power saving mode

Right hand hinged

Fresh food capacity: 312 litres Automatic defrost LED interior lighting 3 adjustable glass shelves 1 fixed glass shelf

Gross capacity: 454 litres

1 fruit and vegetable drawer 1 life plus zone 0°C drawer

Comprehensive door storage

FREEZER/MULTIZONE:

Compartment can be used as a freezer or fridge. Frozen food capacity: 81 litres 2 drawers Automatic ice maker LED internal lighting

Completely No Frost Annual energy consumption: 327 KWh

Climatic class: SN-T Freezing capacity: 12 Kg/h Thaw time: 15 hrs

Metal backpanel material: Flame retardant Metal



Left hand hinged




OPTIONAL EXTRAS

REFLK6075 Grill & plinth kit for combining wine cooler WF366 + refrigerator RF376

REFLKA1 Linking kit for combining wine cooler WF366 + refrigerator RF396 or RF376





WF366RDX

LUXURY, COMBINATION WINE COOLER AND FREEZER, ST/STEEL AND GLASS DOOR





















Gross capacity: 219 litres Right hand hinged Noise level: 42 dB(A) re 1 pW

Multizone compartment can used as a freezer or a fridge

WINE COOLER:

Capacity: 228 litres Maximum storage capacity is 54 75cl bottles. 9 removable wooden shelves on telescopic rails 2 independent adjustable temperature zones Electronic temperature control

Temperature range from 4°C to 18°C

LED interior lighting Active charcoal filter Anti-UV door glass Automatic defrost

FREEZER/MULTIZONE:

Compartment can be used as a freezer or fridge. Frozen food capacity: 59 litres 2 drawers LED internal lighting Completely No Frost

Annual energy consumption: 314 KWh

Freezing capacity: 10kg/24h Thaw time: 13 hrs

Climatic class: SN-T

Metal backpanel material: Flame retardant Metal



OPTIONAL EXTRAS

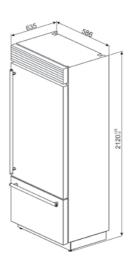
REFLK6090 Grill & plinth kit for combining wine cooler WF366 + refrigerator RF396

REFLK6075 Grill & plinth kit for combining wine cooler WF366 + refrigerator RF376

REFLKA1 Linking kit for combining wine cooler WF366 + refrigerator RF396 or RF376









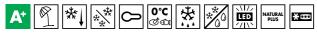
WF366LDX + RF396RSIX

FQ960N

VICTORIA, "FRENCH DOOR" REFRIGERATOR-FREEZER WITH 4 DOORS, PASTEL BLUE







Gross capacity: 594 litres Power saving mode Noise level: 46 dB(A) re 1 pW

Multizone compartment (lower right), can be used as fridge or freezer

REFRIGERATOR:

Fresh food capacity: 384 litres Possibility of further 77 litres using Multizone as refrigerator Automatic defrost

- LED interior lighting
 2 adjustable glass shelves
- 1 fixed glass shelf
- 2 life plus 0°C drawers
- 2 fruit and vegetable drawers with Natural plus BLU light

Comprehensive door storage

MULTIZONE:

Can be used as either refrigerator or freezer Capacity: 77 litres

1 open storage section with shelf

2 drawers

FREEZER:

Frozen food capacity: 78 litres Possibility of further 77 litres using Multizone as freezer Internal manual ice maker

3 drawers

Fast freezing function

Completely No Frost



136

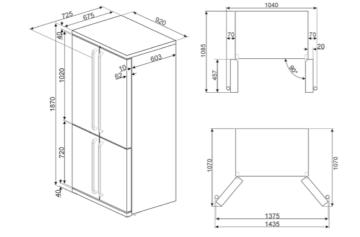
VICTORIA, "FRENCH DOOR" REFRIGERATOR-FREEZER WITH 4 DOORS, BLACK



Annual energy consumption: 459 KWh

Climatic class: SN-T Freezing capacity: 13kg/24h Thaw time: 15 hrs

Metal backpanel material: Flame retardant Metal



FQ75XPED

"FRENCH DOOR" REFRIGERATOR-FREEZER WITH 4 DOORS, FINGER FRIENDLY STAINLESS STEEL





Metal backpanel material: Flame retardant Metal















Gross capacity: 750 litres Power saving mode LCD display with ice and water dispenser Noise level: 46 dB(A) re 1 pW

Multizone compartment (lower right), can be used as fridge or freezer

REFRIGERATOR:

Fresh food capacity: 435 litres

Possibility of further 104 litres using Multizone as refrigerator

Automatic defrost

LED interior lighting

2 adjustable glass shelves

2 life plus 0°C drawers

2 fruit and vegetable drawers with Natural plus BLU light

Comprehensive door storage

MULTIZONE:

Can be used as either refrigerator or freezer

Capacity: 104 litres

1 drawer

2 shelves

FREEZER:

Frozen food capacity: 104 litres
Possibility of further 104 litres using Multizone as freezer

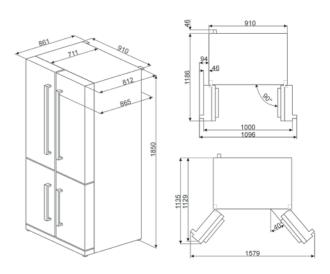
3 drawers

Fast freezing compartment

Completely No Frost

Annual energy consumption: 531 KWh Climatic class: SN-T Freezing capacity: 13kg/24h

Thaw time: 15 hrs



FQ60X2PE1

"FRENCH DOOR" REFRIGERATOR-FREEZER WITH 4 DOORS AND AUTOMATIC NON-PLUMBED ICE MAKER, FINGER FRIENDLY STAINLESS STEEL

























138



Gross capacity: 626 litres External LCD touch control display Power saving mode Noise level: 43 dB(A) re 1 pW

Multizone compartment (lower right) can use as a fridge or freezer

REFRIGERATOR:

Fresh food capacity: 376 litres

Possibility of further 83 litres using Multizone as refrigerator Automatic defrost

LED interior lighting

2 adjustable glass shelves

1 fixed glass shelf

2 fruit and vegetable drawers with Natural plus Blu light

Water tank

Water dispenser

1 life plus zone 0°C drawer Comprehensive door storage

MULTIZONE:

Can be used as either refrigerator or freezer Capacity:83 litres

2 open storage sections with shelves

1 drawer

FREEZER:

Frozen food capacity: 71 litres

Possibility of further 83 litres using Multizone as freezer

automatic ice maker compartment

2 drawers

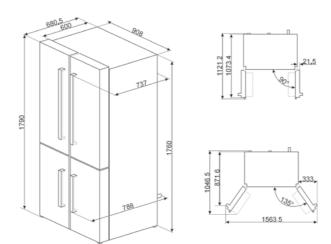
LED internal lighting

Completely No Frost

Annual energy consumption: 356 KWh Climatic class: SN-T Freezing capacity: 8 Kg/h Thaw time: 15 hrs

Metal backpanel material: Flame retardant Metal

NB: This appliance does not require plumbing



"FRENCH DOOR" REFRIGERATOR-FREEZER WITH 4 DOORS, FINGER FRIENDLY STAINLESS STEEL

NO FROST









Gross capacity: 626 litres External LCD touch control display Power saving mode Noise level: 43 dB(A) re 1 pW

Multizone compartment (lower right) can use as a fridge or freezer

REFRIGERATOR:

Fresh food capacity: 376 litres
Possibility of further 83 litres using Multizone as refrigerator

Automatic defrost

LED interior lighting 2 adjustable glass shelves

1 fixed glass shelf 2 fruit and vegetable drawers with Natural plus Blu light

1 life plus zone 0°C drawer

Comprehensive door storage

MULTIZONE:

Can be used as either refrigerator or freezer

Capacity: 83 litres

LED internal lighting

2 open storage sections with shelves

1 drawer

FREEZER:

Frozen food capacity: 82 litres Possibility of further 83 litres using Multizone as freezer Internal manual ice maker 2 drawers

FQ60N2PE1 Black

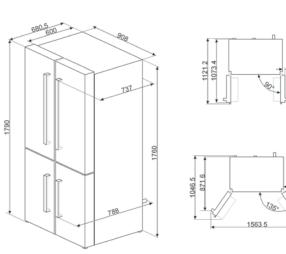


FQ60B2PE1

Completely No Frost

Annual energy consumption: 364 KWh Climatic class: SN-T $\,$ Freezing capacity: 8 Kg/h Thaw time: 15 hrs

Metal backpanel material: Flame retardant Metal



FQ55FX1

LCD DISPLAY, FINGER FRIENDLY STAINLESS STEEL & SILVER SIDES


"FRENCH DOOR" REFRIGERATOR-FREEZER WITH 2 DOORS & 2 DRAWERS AND

FQ55FXE1

"FRENCH DOOR" REFRIGERATOR-FREEZER WITH 4 DOORS, FINGER FRIENDLY STAINLESS STEEL









FQ60XP1





















140

Gross capacity: 626 litres Power saving mode Noise level: 43 dB(A) re 1 pW

Multizone compartment (lower right) can use as a fridge or freezer

REFRIGERATOR:

Fresh food capacity: 376 litres Possibility of further 83 litres using Multizone as refrigerator

Automatic defrost

LED interior lighting 2 adjustable glass shelves

1 fixed glass shelf

2 fruit and vegetable drawers with Natural plus Blu light

1 life plus zone 0°C drawer

Comprehensive door storage

MULTIZONE:

Can be used as either refrigerator or freezer

Capacity: 83 litres

2 open storage sections with shelves

1 drawer

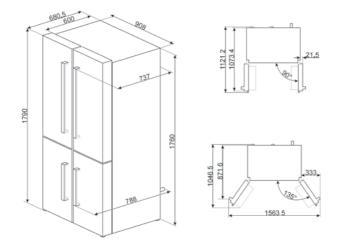
FREEZER:

Frozen food capacity: 82 litres
Possibility of further 83 litres using Multizone as freezer Internal manual ice maker 2 drawers

LED internal lighting Completely No Frost Annual energy consumption: 464 KWh

Climatic class: SN-T Freezing capacity: 8 Kg/h Thaw time: 15 hrs

Metal backpanel material: Flame retardant Metal



"FRENCH DOOR" REFRIGERATOR-FREEZER WITH 2 DOORS & 2 DRAWERS, FINGER FRIENDLY STAINLESS STEEL & SILVER SIDES





Gross capacity: 605 litres Power saving mode Noise level: 42 dB(A) re 1 pW

REFRIGERATOR:

Fresh food capacity: 387 litres Extra wide storage - internal width 73cm

Automatic defrost

LED interior lighting 2 adjustable glass shelves

1 fixed glass shelf

2 life plus 0°C drawers

2 fruit and vegetable drawers with Natural plus BLU light

Comprehensive door storage

FREEZER:

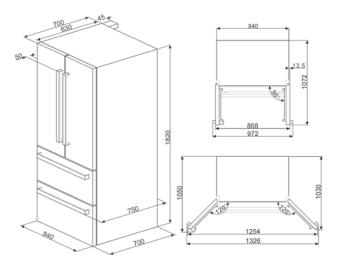
Frozen food capacity: 152 litres 2 full width drawers, fitted with dividers Completely No Frost

Annual energy consumption: 456 KWh Climatic class: SN-T Freezing capacity: 10kg/24h

Thaw time: 22 hrs

Metal backpanel material: Flame retardant Metal





REFRIGERATOR-FREEZER, FINGER FRIENDLY STAINLESS STEEL

















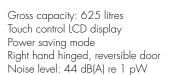








142



REFRIGERATOR:

Fresh food capacity: 435 litres Automatic defrost LED interior lighting 3 adjustable glass shelves

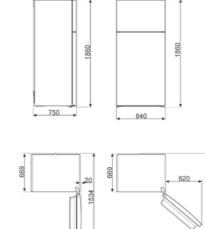
1 Life plus 0°C compartment 2 fruit and vegetable drawers Comprehensive door storage

FREEZER:

Frozen food capacity: 140 litres 1 shelf Internal manual ice maker Fast freezing compartment LED internal lighting Completely no frost

Annual energy consumption: 363 KWh Climatic class: SN-T Freezing capacity: 10kg/24h Thaw time: 22 hrs

Metal backpanel material: Flame retardant Metal

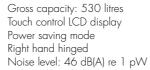


FT41BXE

REFRIGERATOR-FREEZER WITH 1 DOOR & 2 DRAWERS, FINGER FRIENDLY







Multizone compartment (top drawer) can use as a fridge or freezer

REFRIGERATOR:

Fresh food capacity: 316 litres

Automatic defrost

Possibility of further 54 litres using Multizone as refrigerator

- 1 chrome wine rack
- 2 adjustable glass shelves
- 1 fixed glass shelf
- 1 fruit & vegetable drawer with Natural plus Blu light

Comprehensive door storage

MULTIZONE:

Compartment can be converted to use as either refrigerator or freezer Capacity: 54 litres

1 drawer

FREEZER:

Frozen food capacity: 96 litres
Possibility of further 54 litres using Multizone as freezer

1 drawer

Fast freezing function Completely frost free



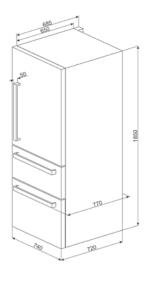
Annual energy consumption: 427 KWh

Climatic class: SN-T Freezing capacity: 7kg/24h

Thaw time: 16 hrs

143

Metal backpanel material: Flame retardant Metal



UPRIGHT LARDER, FINGER FRIENDLY STAINLESS STEEL DOOR



















FREEZER:

Frozen food capacity: 280 litres 2 shelves with transparent flaps 5 drawers

Fast freezing function Completely No-Frost

Annual energy consumption: $257 \; \text{KWh}$ Climatic class: SN-T

Freezing capacity: 25kg/24h

Thaw time: 15 hrs

Metal backpanel material: Flame retardant Polypropylene & Aluminium foil

Co-ordinates with FA402PXNE

OPTIONS

REFLK

Linking kit to hold FA402PXNE and CV282PXNFE in place when positioned next to each other

UPRIGHT LARDER WITH LCD DISPLAY, FINGER FRIENDLY STAINLESS STEEL







Gross capacity: 404 litres













Touch control LCD display Noise level: 40 dB(A) re 1 pW

Right hand hinged, reversible door

REFRIGERATOR: Fresh food capacity: 380 litres Automatic defrost LED interior lighting

- 4 adjustable glass shelves 1 fixed glass shelf
- 1 life plus zone 0°C drawer 2 fruit and vegetable drawers
- Comprehensive door storage

Annual energy consumption: 132 KWh

Climatic class: SN-T

144

Metal backpanel material: Flame retardant Polypropylene & Aluminium foil

Co-ordinates with CV282PXNFE



UPRIGHT FREEZER, FINGER FRIENDLY STAINLESS STEEL DOOR











Gross capacity: 307 litres Left hand hinged, reversible door Noise level: 42 dB(A) re 1 pW

FREEZER:

Frozen food capacity: 280 litres 2 shelves with transparent flaps 5 drawers

Fast freezing function

Completely No-Frost

Annual energy consumption: 257 KWh Climatic class: SN-T

Freezing capacity: 25kg/24h

Thaw time: 16 hrs

Metal backpanel material: Flame retardant Polypropylene & Aluminium foil

Co-ordinates with UK402PX

OPTIONS

Linking kit to hold UK282PXNF and UK402PX in place when positioned next to each other











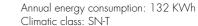


Gross capacity: 404 litres Right hand hinged, reversible door Noise level: 40 dB(A) re 1 pW

REFRIGERATOR:


Fresh food capacity: 380 litres Automatic defrost LED interior lighting 4 adjustable glass shelves

- 1 fixed glass shelf
- 1 life plus zone 0°C drawer 2 fruit and vegetable drawers
- Comprehensive door storage



Metal backpanel material: Flame retardant Polypropylene & Aluminium foil

Co-ordinates with UK282PXNF



REFRIGERATOR-FREEZER, FINGER FRIENDLY STAINLESS STEEL





FC182PXNUK













Fresh food capacity: 230 litres Automatic defrost LED interior lighting 1 life plus zone 0°C drawer

2 adjustable glass shelves

1 fixed shelf

1 fruit and vegetable drawer with humidity controls Comprehensive door storage

FREEZER:

Frozen food capacity: 94 litres 3 drawers


Completely frost free

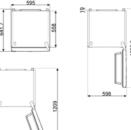
Annual energy consumption: 263 KWh

Climatic class: SN-T Freezing capacity: 5kg/24h

Thaw time: 18 hrs

Metal backpanel material: Flame retardant Aluminium





146













Gross capacity: 340 litres Right hand hinged, reversible door Noise level: 42 dB(A) re 1 pW

REFRIGERATOR:

Fresh food capacity: 205 litres Automatic defrost LED interior lighting 1 chrome wine rack 3 adjustable glass shelves 2 fruit and vegetable drawers Comprehensive door storage

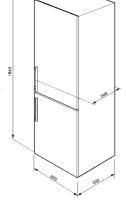
FREEZER:

Frozen food capacity: 90 litres 1 compartment with flap

2 drawers

Annual energy consumption: 282 KWh Climatic class: SN-ST Freezing capacity: 5kg/24h Thaw time: 18 hrs

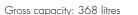
Metal backpanel material: Flame retardant Aluminium foil



CLASSIC, WINE COOLER, GLOSS BLACK AND ST/STEEL WITH GLASS DOOR







Space for 115 bottles using origional shelf layout. Maximum storage capacity is 197 75cl bottles, with some shelves removed and bottles stored facing front and back.

Right hand hinged

Noise level: 42 dB(A) re 1 pW

Electronic controls

6 wooden adjustable and removable shelves

Two internal temperature zones can be set from the control panel

Temperature range from 5 to 22 °C

LED interior lighting

Acoustic alarm when temperature falls below 2°C

Door lock at base

Active charcoal filter

Glass door has anti UV ray tint and Classic style st/steel handle Anti vibration compressors

Height adjustable front feet, rear rollers

Automatic defrost

Wine cooler can be free-standing or built-in

Annual energy consumption: 168 KWh

Climatic class: N-ST

Metal backpanel material: Flame retardant Metal



Wine storage temperature guide

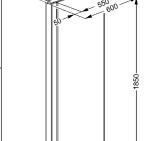
Mature, full-bodied reds: 16° - 18°C Young reds: 14° - 16°C New reds: 10° - 14°C Mature whites: 12°- 14°C Young whites: 10° - 12°C

Mature, full-bodied roses: 12° - 14°C Light roses: 10° - 12°C

Sparkling reds and whites: 8° - 12°C







DISHWASHERS

Designed to produce optimum washing results with minimum use of energy and water, freestanding dishwashers are offered in a variety of styles which can be coordinated with other Smeg appliances.



comprehensive range efficient and stylish

standard width

A wide range of freestanding 60cm wide dishwashers are available including 50's style design and sleek Stainless Steel models, which can easily blend into both traditional and modern kitchen designs. All of the dishwashers feature white LED displays, which look smart and blend seamlessly with other products in the range.



slimline

45cm dishwashers are the perfect solution for kitchens with less space, the slimline width takes up much less floor space. They are also ideal for smaller families or couples who may have less items to wash.



DISHWASHER UPDATES

Innovative

This year the Smeg dishwasher range has been completely renewed. Attention to detail and careful concideration has been taken in order to produce the best dishwasher range yet. New blue handles, flexiduo baskets and supports provide a fresh and contemporary visual aesthetic.

INNER DOOR RE-DESIGNED & NEW DETERGENT DISPENSER

The new flatter inner door design has resulted in an increase in basket size.

located in the centre of the inner door is a new improved detergent dispenser with a sliding lid for much easier access. The dispenser is able to house the largest sized tablets available on the market. Due to the curve above the dispenser, water is pushed through the dispenser much more effectively, ensuring total dispersion of the tablet, liquid or powder.



INVERTER MOTOR

Some dishwashers within the range now feature an inverter motor. This motor is durable, reliable and long lasting, for added piece of mind. It also reduces noise levels for a quieter appliance.



IMPROVED MID BASKETS AND GLASS HOLDERS

The design of the mid baskets has been improved to better accomodate a mixture of different sized cups, mugs and glasses. Together with the Flexiduo basket this allows optimum use of the space.

Glasses are kept secure throughout the washing programme thanks to the new designed stem glass holders which have a minimum touch area, stopping any movements. These also offer increased stability for tumblers, larger glasses and mugs.

IMPROVED WASH PERFORMANCE

Due to the re-design of the inner duct of the upper spray arm, water that passes through it does so at a 20% increase in pressure, resulting in a much improved wash performance.

The spray arm itself now has revised jets located on the upper and lower part of the centralised arm, a feature that ensures the best wash possible for your dishes.



TOTAL ACQUASTOP

All dishwashers in this brochure have Total acquastop, an electronic device fitted to the water intake hose and the base of the machine, which monitors water levels in the machine, detects leaks in the hose and switches off the water supply immediately directly from the source when necessary, preventing water spillages onto the floor.



EASYGLIDE

Convenient EasyGlide system for easy unloading of the appliance that allows maximum flexibility of load of the

151



ANTI DRIP SYSTI

An exclusive anti-drip system is fitted to the front of the basket to prevent irritating drips on the floor as the basket is extracted. It is designed to improve the drying performance of the dishwasher.

maximum flexibility best performance

†

GREAT FLEXIBILITY

Smeg dishwashers are available in a choice of 13 or 10 place settings, with a great flexibility of placement in the dishwasher with a number of racks and supports (depending on model) that can be fixed or adjusted up and down as required.

ADJUSTABLE SECOND BASKET

The second basket can be adjusted on 3 levels by ergonomically designed levers even when the basket is fully loaded, to allow plates of up to 30cm diameter to be placed below.




HALF LOAD FLEXIZONE

The ½ load Flexizone allows you to wash a reduced load saving energy, water and time and there are no restrictions on where the items have to be placed.

FLEXIDUO CUTLERY BASKET

The third cutlery basket; the Smeg Flexi Duo, consists of 2 separate and movable sections which can be adjusted individually or even removed entirely depending on your loading needs. An intelligent solution that makes room for tall glasses below or deep utensils or espresso cups above.



QUALITY & PERFORMANCE Wash Efficiency

Smeg's continuous research and development has resulted in high quality appliances with energy saving features and great performance. The three excellent wash systems available are: Planetarium and Orbital for 60cm models and SwingWash for 45cm dishwashers.



60CM PLANETARIUM WASH SYSTEM

The Planetarium wash system, patented by Smeg, ensures maximum wash coverage within the dishwasher by using an innovative double simulation motion of the spray arm.

This spiralising directional wash sprays water evenly in a 360° sweep. The rotation speed is approximately 65rpm, giving the best wash results available.

Complex as the engineering is, the result is simple – sparkling dishes every time without missing a spot!









ORBITAL WASH SYSTEM
PATTERN



TRADITIONAL WASH SYSTEM PATTERN



60CM ORBITAL WASH SYSTEM

This system consists of a double spray arm, with contra-rotating action, which distributes water evenly throughout the cavity. The spray arms are perfectly shaped to direct the water with precision, ensuring an excellent washing quality and a low noise level.



45CM SWING WASH SYSTEM

The SwingWash spray system improves the wash coverage in the rectangular tank by adding an extra spray arm which directs water towards the corners, swinging alternately between left and right during the cycle.





ASSIST

At the end of the drying cycle a special device automatically opens the door a few centimeters to ensure perfect drying. This can save up to 20% of energy compared to Class A, by automatically opening the door there is less need for the heater element to continue to get the desired drying result.

High performance and low consumption are features of all Smeg products. Special focus is placed on obtaining the highest energy efficiency class rating in order to help

the environment.

ENERGY SAVING

DF13FAB3BL

60CM 50'S RETRO DISHWASHER IN BLACK



MODEL FEATURES & OPTIONS:























PROGRAMMES:



















13 place settings
10 programmes: Soak, Crystal, ECO, Rapid 27 mins, Eco Quick, Delicate Quick, Normal Quick, Auto 45-65, Ultraclean, Super Quick
5 temperatures (38°, 45°, 50°, 65°, 70°) Consumption (based on 280 cycles): Water: 2520 litres per annum

Energy: 230 kW/h per annum Noise level: 47 dB (A) RE 1 pW

Maximum plate diameter 30 cm Average wash time approximately 100 mins, but Quick Time can reduce this by up to 55%

Inverter motor Total Acquastop Condenser drying
Concealed heating element Adjustable water softener FlexiDuo cutlery basket Adjustable lower basket with double foldable racks Automatic adjustable upper basket on 3 levels Upper basket with 3 foldable racks Easyglide baskets Self balancing door hinges

Delay timer option up to 9 hours Colour co-ordinating cutlery basket and racks.

St/steel filter



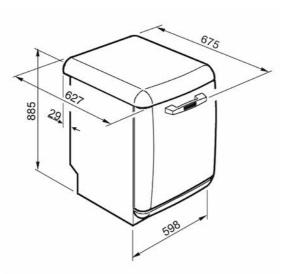
DF6FABRD

Available in Red whilst stocks last. (See website for specification details)

DF13FAB3CR

60CM 50'S RETRO DISHWASHER IN CREAM





NB: This dishwasher will not fit under a standard worktop. Please check measurements carefully and choose the built-in version if there is insufficient height.



DF13TF3X

60CM DISHWASHER, ST/STEEL WITH SILVER SIDES



MODEL FEATURES & OPTIONS:























PROGRAMMES:

13 place settings
10 programmes: Soak, Crystal, ECO, Rapid 27 mins, ECO Quick, Delicate Quick, Normal Quick, Auto 45-65, Ultraclean, Stong and fast 5 temperatures (38 45° 50° 65° 70°)
Consumption (based on 280 cycles):
Water: 2520 litres per annum
Energy: 231 kWh/year
Noise level: 44 dB (A) RE 1 pW

Maximum plate diameter 30 cm

Average wash time approximately 100 mins, but Quick Time can reduce this by up to 55%

Inverter motor Total Acquastop

Condenser drying
Concealed heating element Adjustable water softener

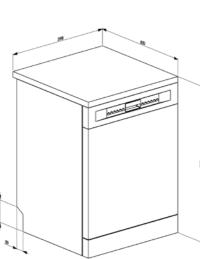
FlexiDuo cutlery basket Lower basket with double foldable rack

Automatic adjustable upper basket on 3 levels Upper basket with 3 foldable racks

Self balancing door hinges

St/steel filter

Delay timer option up to 24 hours





60CM DISHWASHER, SILVER

DF13E2WH 60CM DISHWASHER, WHITE



D4SS-1

45CM DISHWASHER, FULLY CLAD IN ST/STEEL



MODEL FEATURES & OPTIONS:



PROGRAMMES:



10 programmes: Soak, Rapid 27 mins, Crystal, Delicate Quick, ECO, ECO Quick, Auto 45-65, Normal Quick, Super, Strong & Fast 5 temperatures [38° 45° 50° 65° 70°] Consumption (based on 280 cycles): Water: 2660 litres per annum

Energy: 236 kWh/year Noise level: 46 dB (A) RE 1 pW

Maximum plate diameter 30 cm Average wash time approximately 100 mins, but Quick Time can reduce this by up to 55% Total Acquastop Condenser drying

Concealed heating element Adjustable water softener Adjustable lower basket with double foldable racks Automatic adjustable upper basket on 3 levels Self balancing door hinges St/steel filter

Delay timer option up to 24 hours

D4B-1

45CM DISHWASHER, BLACK



MODEL FEATURES & OPTIONS:





PROGRAMMES:

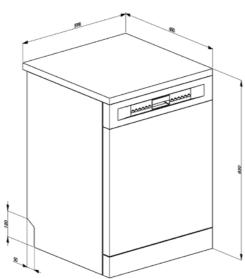


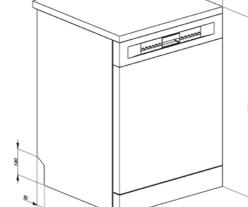
ECO (27min) (70°)



13 place settings 5 programmes: Soak, Normal, ECO, Rapid 27 mins, Ultraclean. 4 temperatures (38° 50° 65° 70°) Consumption (based on 280 cycles): Water: 3360 litres per annum Energy: 295 kWh/year Noise level: 51 dB (A) RE 1 pW

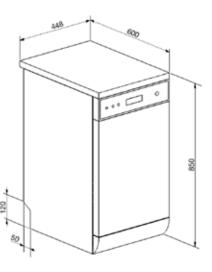
Maximum plate diameter 30 cm Average wash time approximately 100 mins Total Acquastop Condenser drying
Concealed heating element
Adjustable water softener Adjustable lower basket with fixed racks Automatic adjustable upper basket on 3 levels Upper basket with central fixed racks Self balancing door hinges St/steel filter





DF13E2SV DF13E2WH

158



WASHING MACHINES AND DRYERS

Offering excellent performance and sought after style, the distinctive design of Smeg washing machines, washer dryers and tumble dryers make them not simply appliances useful for doing the chores, but also inspirational pieces of kitchen furniture combining practicality with technology and grace.



LAUNDRY RANGE optimum choice

Superior durability and top performances are the core values of the laundry range. Smeg offers a wide choice of freestanding laundry products – from 50's Retro style washing machines, designed to coordinate with the iconic FAB refrigeration range, to stylish Stainless Steel or white models. Washer dryers and a heat pump condenser tumble dryer complete the range.



50S RETRO STYLE



STAINLESS STEEL



WHITE AND SILVER



WHITE

HI-TECH LAUNDRY Advanced Technology





DIRECT MOTION

Electronic management ensures maximum performance at any spin speed, along with more silent operation and greater safety when washing delicate items, thanks to a significant reduction in vibration. This applies to models with 11kg load capacity.





WOOLMARK LABELLED

The wool wash cycle found on the WHT washing machines has been approved by The Woolmark Company for the washing of wool garments.

A hand wash symbol can also be found on the 11kg model approved as **Wool Hand Wash Safe**.

AQUACARE DRUM

The heart shaped drum provides complete care and excellent performance for your laundry. With fewer and smaller holes than an average drum, more water is held inside the drum during the wash cycle. The clothes are cushioned by this protective layer of water and the result is reduced wear and tear of fabrics.



Smeg washing machines really stand out due to their energy class with A+++on some models, offering the maximum possible energy savings without any compromise in performance.



 $_{163}$

HEAT PUMP DRYER Intelligent technology



DRYCARE DRUM

The structure of the heart shaped drum creates a cushioning layer of air between the clothing and the drum, as the clothes tumble, reducing friction and damage to the fabric. The drum also creates extra lift of the clothing, facilitating excellent airflow and drying performance.

HEAT PUMP

Heat pump technology conserves and re-uses hot air, which is better for the environment and makes it cheaper to run. Since it uses an energy efficient heat exchange system, the air temperature inside the drum is considerably lower than conventional dryers, which offers better protection for your clothes.

As illustrated here, some washing machines can be stacked with the heat pump dryer by purchasing stacking kit KITSPXL.

SMEG LAUNDRY universal features



AUTOMATIC LOAD SENSING & BALANCING

The machine automatically adjusts the water according to the weight of the laundry being washed. An unbalanced load can cause damage to the washing machine, noise and vibration. Smeg washing machines ensure that laundry is properly distributed in the drum. If an unbalanced load is detected, the spin speed is automatically adjusted.



MAXI CAPACITY

Some models allow loading up to 11 kg, thus meeting the needs of large volume washing.



TOTAL ACQUASTOP

3 levels of anti-flood devices ensure protection against water leakage.



SUPERFAST 15 MINS

A programme designed to wash small amounts of laundry fast, ideal for washing lightly soiled garments.



The diameter of the door is up to 34cm on a washing machine and 40cm on a dryer, and opens up to 180° in some cases for the maximum comfort



FLEXITIME

This option allows the user to reduce the time of the cycle selected, providing extra control



TOUCH DISPLAY

Easy to use touch controls allow the machine to be set with a simple touch.



WMFABPB-2

60CM, 50'S STYLE WASHING MACHINE, PASTEL BLUE



FEATURES:



















SPECIAL PROGRAMMES:



Electronic display Includes 24hr delay timer and recommended load 8 buttons/options: Delay timer, FlexiTime, Prewash, Additional rinse, No spin, Easy iron, Intensive, Cold wash Electronic display shows programme selected and progression

15 washing programmes

Customised options: variable temperature, spin speed up to 1400rpm, and option selector

Max 7kg of dry laundry
Extra large porthole 300mm

Consumption (220 cycles):
Water: 10340 litres per annum
Energy: 193 kW/h per annum
Noise level washing: 59 dB(A) re 1pW
Noise level spinning: 78 dB(A) re 1pW
Nominal power 2.20 kW
Energy efficiency class: A++

Washing performance: A Spin drying performance: B



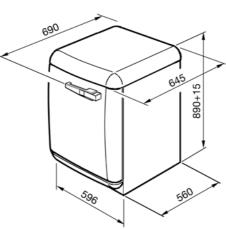


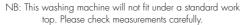


WMFABCR-2













WMFABPK-2

WHT1114LSUK1

60CM, WASHING MACHINE, WHITE WITH SILVER FACIA



60CM, WASHING MACHINE, WHITE WITH SILVER FACIA



FEATURES:





















Buttons/Options: Delay timer/Prewash/Additional rinse/No spin/Rinse hold/Easy iron/Cold wash

Electronic display shows programme selected and progression

16 washing programmes

Customised options: variable temperature, spin speed up to 1400rpm, and option selector

Aquacare drum

Max 11kg of dry laundry Direct motion brushless motor

Depth: 625mm

Extra large 340mm porthole

Consumption (220 cycles): Water: 13200 litres per annum Energy: 233 kW/h per annum Noise level washing: 59 dB(A) re 1pW

Noise level spinning: 76 dB(A) re 1pW Nominal power 2.20 kW Energy efficiency class: A+++ Washing performance: A Spin drying performance: B





FEATURES:





















SPECIAL PROGRAMMES:











Electronic display includes 24hr delay timer Buttons/Options: Delay timer/Prewash/Additional rinse/No spin/Rinse hold/Easy iron/Cold wash

Electronic display shows programme selected and progression 16 washing programmes

Customised options: variable temperature, spin speed up to 1400rpm, and option selector

Aquacare drum Max 9kg of dry laundry

Brushless motor

Depth: 600mm Extra large 340mm porthole

Consumption (220 cycles): Water: 10560 litres per annum

Energy: 214 kW/h per annum Noise level washing: 53 dB(A) re 1pW Noise level spinning: 76 dB(A) re 1pW

Nominal power 2.20 kW Energy efficiency class: A+++ Washing performance: A Spin drying performance: B





60CM, HEAT PUMP CONDENSER TUMBLE DRYER, WHITE WITH SILVER FACIA



FEATURES:













SPECIAL PROGRAMMES:









Electronic display includes 24hr delay timer 16 drying programmes

Humidity sensor

Condenser drying with heating pump system

Clean programme

Drycare drum

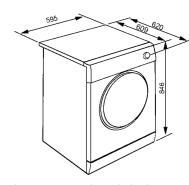
Max drying capacity: 8kg Extra large 400mm porthole

Depth: 609mm

CONSUMPTION:

For complete 8kg dry: energy 2.47 kWh Annual energy consumption: 297 KWh Noise level: 66 dB (A) RE 1 pW Energy efficiency class A+ Condensation efficiency class B

The DHT81LUK can be stacked with any WHT washing machine shown in this brochure using KITSPXL stacking kit.



HEAT PUMP TECHNOLOGY

Heat pump technology conserves and re-uses hot air, which is better for the environment and

Since it uses an energy efficient heat exchange system, the air temperature inside the drum is considerably lower than conventional dryers, which offers better protection for your clothes.

makes it cheaper to run.

The DHT81LUK can be stacked with any WHT washing machine shown in this brochure using KITSPXL stacking kit

WDF147X



FEATURES:









SPECIAL PROGRAMMES:

Mix Gis S



























Electronic display Includes 24hr delay timer and recommended load 8 buttons/options: Delay timer, FlexiTime, Prewash, Additional rinse, No spin, Rinse hold, Easy iron, Intensive, Cold wash

Electronic display shows programme selected and progression 15 washing programmes

Customised options: variable temperature, spin speed up to 1400rpm, and option selector including FlexiTime

Max 7kg of dry laundry Extra large porthole 300mm

Consumption (220 cycles): Water: 10340 litres per annum Energy: 193 kW/h per annum Noise level washing: 59 dB(A) re 1pW Noise level spinning: 78 dB(A) re 1pW

Nominal power 2.20 kW Energy efficiency class: A++ Washing performance: A Spin drying performance: B



170

60CM, WASHER/DRYER, ST/STEEL



FEATURES:



SPECIAL PROGRAMMES:



Electronic display includes 24hr delay timer and recommended load 7 buttons/options: Delay timer, FlexiTime, Prewash, Additional rinse, Easy iron, Intensive, Drying

Electronic display shows programme selected and progression

15 washing programmes

Customised options: variable temperature, spin speed up to 1400rpm, and option selector including FlexiTime

2 automatic drying programmes Max washing capacity: 7kg

Max drying capacity: 4kg

Clean programme

Extra large porthole 300mm Consumption (per cycle):

For washing only: 47 litres, energy 1.19 kW/h For complete 7kg wash + 2 sessions of 4kg drying: Water 99 litres, energy

Nominal power 2.00 kW Energy efficiency class: B Washing performance: A

WDF147

60CM, WASHER/DRYER, WHITE



FEATURES:



SPECIAL PROGRAMMES:



Electronic display includes 24hr delay timer and recommended load 7 buttons/options: Delay timer, FlexiTime, Prewash, Additional rinse, Easy iron, Intensive, Drying

Electronic display shows programme selected and progression

15 washing programmes

Customised options: variable temperature, spin speed up to 1400rpm, and option selector including FlexiTime

2 automatic drying programmes

Max washing capacity: 7kg Max drying capacity: 4kg

Clean programme

Extra large porthole 300mm

Consumption (per cycle): For washing only: water 47 litres, energy 1.19 kW/h For complete 7kg wash + 2 sessions of 4kg drying: water 99 litres, energy

4.76 kW/h Nominal power 2.00 kW Energy efficiency class: B Washing performance: A



WDF14C7

60CM, WASHER/DRYER, WHITE



FEATURES:



SPECIAL PROGRAMMES:



Electronic display includes 24hr delay timer

10 buttons/options: Delay timer, FlexiTime, Prewash, Additional rinse, No spin, Rinse hold, Easy iron, Intensive, Cold wash, Drying

Electronic display shows programme selected and progression

15 washing programmes

Customised options: variable temperature, spin speed up to 1400rpm, and option selector including FlexiTime

2 automatic drying programmes

Max washing capacity: 7kg Max drying capacity: 4kg Clean programme

Extra large porthole 300mm

Consumption (per cycle):

For washing only: water 47 litres, energy 1.19 kW/h

For complete 7kg wash + 2 sessions of 4kg drying: water 99 litres, energy 4.76 kW/h

Nominal power 2.00 kW

Energy efficiency class: B Washing performance: A



Circulaire:

Hot air fan cooking that provides quick, multi layered cooking with excellent browning results

Due to the effective circulation of hot air, there is no flavour transfer between foods. Delicate and strongly fragranced foods can be cooked at the same time.





Circulaire with upper and lower elements

Facilitates the cooking of large joints, due to heat coming from all three elements. Similar to rotisserie cooking the meat is sealed, and juices are held within the joint of meat. The results are both tender and juicy.





Circulaire with lower element:

Great for quiches and flans where normally you would need to 'blind bake' the pastry. At the same time, the base element will cook the pastry and the fan will take care of the filling.





Upper and lower element only:

Ideal for slow baked cakes and casseroles. This traditional static heat will ensure food remains moist when cooked for longer periods of time.



Lower heating element only:

Ideal for foods that require extra base temperature without browning, e.g. pastry dishes, pizza. Also suitable for slow cooking of stews and casseroles.





Top element only:

Useful for browning the tops of dishes such as lasagne and potato or cheese topped recipes.



Fan with lower and upper elements:

The elements combined with the fan aim to provide more uniform heat, a similar method to conventional cooking, so pre-heating is required. Most suitable for items requiring slow cooking methods





Grill element/Half grill:

For rapid cooking and browning of foods. Best results can be obtained by using the top shelf for small items, the lower shelves for larger ones, such as chops or sausages. For half grill heat is generated only at the centre of the element, so is ideal for smaller quantities.



Fan with upper element:

The same functionality as top element only but will distribute the heat around the cavity allowing for plate warming etc at the same time.





Fan with grill element:

The fan reduces the fierce heat from the grill, providing an excellent method of grilling various foods, chops, steaks, sausages etc. giving even browning and heat distribution,

172

without drying out the food. The top two levels recommended for use, and the lower part of the oven can be used to keep items warm at the same time, an excellent facility when cooking a grilled breakfast. Half grill (centre portion only) is ideal for small quantities of





Fan with lower element:

This combination completes cooking more quickly of foods that are ready on the surface, but require more cooking inside, without further





Pizza function:

The simultaneous operation of three elements ensures an optimum cooking facility when used with the Smeg pizza stone.



(Fig

Both symbols refer to the same function. The circulation of air enables quicker thawing of frozen food, without the use of any heat. Ideal for use prior to cooking of readymade dishes, or cream filled products etc. Snowflake:



With the switch on this symbol, no heating is possible even if the thermostat is turned.



As above but with thermostat set at '0'



Rotisserie:

The rotisserie (where installed) works in combination with the grill element whilst constantly turning the food.





These symbols allow use of the rotisserie with full or half grill.



The combination of the grill, fan and lower element is particularly suitable for cooking small quantities of food.



Fco Circulaire:

Some cooker models have Eco Circulaire in place of Circulaire but the 2 functions work in the same way. This is the most energy efficient standard oven function for the cooker.

SYMBOLS GUIDE



Product energy rating, measured from A+++ to D / G depending on the product family.



Child lock, some models are fitted with a device to lock the programme/cycle so it cannot be accidentally changed.



Finger-friendly stainless steel finish keeps stainless steel looking as good as new.



LED display, to show programmes, functions and options selected and the time to the end of the cycle.



LCD-display: to optimize performance and simplify the use of the appliance.



Models with this symbol are available via appointed dealers. For stockist details please see www.smeguk.com



The number of different cooking levels found in each oven cavity.



The capacity indicates the amount of usable space in the oven cavity in litres.



The inner door glass can be removed with a few quick movements for cleaning.



Shows number of glazed doors. Quadruple glazed doors keep surface temperatures as low as possible and are featured as all Pvrolytic ovens.



All glass inner door, a single flat surface which is simple to keep



COOKERS

The **enamel interior** of all Smeg ovens have a special antacid lining which helps keep the interior clean by reducing the amount of cooking grease adhering to it.



Safe cook, the system for closed door grilling allows grilling with the oven door shut, keeping cooking smells inside the oven and ensuring a safe cooking environment.



All Pyrolytic ovens have a Cooler touch door which allows the outer glass door to become no hotter than 55°C.



Some cookers feature a tilting grill that can be easily unhooked to clean the roof of the appliance in one simple step.



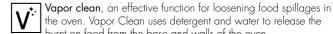
Telescopic rails allow you to put out the dish and check it without having to remove it from the oven entirely. This symbol appears on models where it is a standard accessory



Air cooling system to ensure a safe surface temperature.



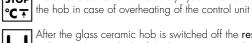
Pyrolytic cleaning: Oven is heated up to the temperature of 500°C, destroying all grease inside the court. 500°C, destroying all grease inside the cavity. Program duration



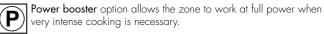
the oven. Vapor Clean uses detergent and water to release the Ceramic: high-light halogen plates are very quick to heat up, extremely resistant to heat as well as heing according



Induction: this type of cooking is based on magnetic fields. It is faster than gas cooking and offers precise town STOP Automatic switch-off: The safety system that automatically turns off



After the glass ceramic hob is switched off the residual heat indicator shows which of the heating zones still remains hot. When the temperature drops below 60 ° C, the indicator goes



very intense cooking is necessary. Powerful **ultra rapid burners** offer up to 5kW of power.



Heavy duty cast iron pan stands for maximum stability and strength.





Models have filters to help remove grease from the steam emanating from the pans during cooking.

add to the ambience of the kitchen.



Extracting through charcoal filters or directly to the exterior lessens strong cooking odours considerably. Charcoal filters are purchased as an optional extra, see chart for details.

All cooker hoods feature lights to illuminate the cooking area or



A special setting, to run after the end of cooking for a pre-set time and then switch off automatically.



Intensive/turbo setting, when extra fast extraction is required.



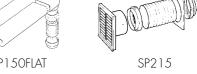
Warning light(s) to advise when filters need changing.

Vent kits

Simple vent kits include 1 metre of flexible hose, while comprehensive kits add a further 2 metres of ducting with two 1 metre flat channel sections.













which preserves fresh meat and fish longer.



All models of Smeg refrigerators and freezers have a **4-star** freezing compartment for better food preservation.



This unique Natural Plus Blu Light system works with nature to increase the storage time of fruit and vegetables.



The automatic defrost system works by automatically defrosting at regular intervals eradicating the need to defrost altogether.



The tast treezing tunction usings in the last treezing tunction using the last treezing treezing tunction using the last treezing tunction using the last treezing tr



The power saving mode allows you to disable the refrigerator and keep the freezer working.



LED interior lighting is a more energy efficient and long lasting way of illuminating the interior of the appliance.



Air plus keeps food fresher for longer.



Multizone compartment can be used as a refrigerator or a freezer compartment.



The Frost Free refrigeration systems prevent ice from forming so that no manual defrosting is required.

Climatic Class

The climatic class indicates the range of ambient temperatures for which the appliance is suitable. It is important to select a refrigeration appliance specified for the environment in which it is to be situated

Climatic Class	Min temp (°C)	Max temp (°C)
SN	10	32
Ν	16	32
ST	18	38
Ţ	18	43



The symbols show the number of **plate settings** of the dishwasher.



Total acquastop is an electronic device which monitors water levels in the machine to detect leaks in the hose and switch off the water supply immediately if necessary.



Aquatest measures the clarity of the water during an auto programme, and automatically ensures the minimum consumption of water and energy.



Auto The auto programme regulates the length of a cycle depending on the need for a pre-wash and the number of rinses required.



The crystal cycle is designed especially for glass ware and for delicate dishes with light dirt.



The **delay timer** can postpone the start of the programme by up to 24 hours.



Delicate washing program is designed for delicate dishes which are not heavily soiled. A Delicate Quick programme is also available for some models.



Convenient EasyGlide system for easy unloading of the appliance that allows maximum flexibility of load of the machine.



Eco, this economic wash programme uses a low amount of water and energy is addenvironmentally friendly cleaning option.

An Eco Quick programme is also available for some



At the end of the drying cycle the **DryAssist** device slowly opens the door which ensures perfect drying.



The FlexiDuo 3rd cutlery basket allows you to arrange cutlery or small cups, ladles, or bulky utensils however you like: it consists of two separate and moveable modules.



Flexitabs adjusts the wash cycle to give the best possible results regardless of the type of deterant was 1



The ½ load flexizone allows you to wash a reduced load saving energy, water and time and there are no restrictions on where the items are placed.



The **hyclean** option performs a final 10 minute rinse at a high temperature of 70°C eliminating virtually all bacteria.



The **normal** programme is suitable for normal degrees of dirt for everyday use. A Normal Quick programme is also available on some models.



The quick time option can reduce the length of the wash cycle up



The **rapid 27 mins quick** programme takes just 27 minutes to wash a load.



The soak programme provides a rinse to prevent dirt from drying.



The **Strong & Fast** programme takes less than 1 hour to eliminate the most stubborn dirt and dried on residues

The Super programme is suitable for removing stubborn



The **Planetarium** wash system with its innovative double simultaneous motion of the spray arm, provides maximum coverage within the dishwasher. The rotation speed is approximately 65rpm giving the best wash results available.



Orbital wash system distributes water evenly throughout the 60cm dishwasher cavity, directing water with precision to ensure



The Swing Wash system ensures optimum water distribution throughout 45cm dishwasher tanks to deliver excellent wash

SYMBOLS GUIDE



Woolmark apparel care:

The wool wash cycle of the machine has been approved by the Woolmark company for the washing of machine washable wool products provided instructions on the garment label are followed.



Woolmark Wool Hand wash Safe:

The wool wash cycle of the machine has been approved by he Woolmark company for the washing of wool garments labelled as "hand wash" provided instructions on the garment label are followed.



Direct motion motor: Performs various drum motions, or a combination of different motions depending on the wash programme selected. Flexible patterns enables gentle handling of many different types of garments.



This shows the drum capacity size for dry laundry in KG



Prewash: A preliminary wash ideal for soaking and washing heavily soiled items. Total acquastop, the product is built with 3 levels of anti-flood



devices to ensure protection against water leakage.



Hygienecare - Removes allergens and destroys bacteria that may aggravate allergy sufferers. A longer heat time and additional rinsing provides a greater level



A cleaning programme has been created to maintain the performance of washer/dryers. The display shows automatically when cleaning is required. Curtains: A special programme designed for washing curtains.

The spin of the programme all a light of the light of the programme all a light of the programme al



The **FlexiTime** option allows the user to reduce the time of the cycle selected, providing extra flexibility and control.

The spin of the programme allows less creasing.



Delay timer, can be set to run the programme at a convenient time or to take advantage of off-peak energy periods.



Clothing such as underwear, hosiery and luxury fabrics should be dried on the delicate cycle to help extend the life of the clothing.



This shows the amount of laundry that can be inserted into the tumble dryer in KG.



Humidity sensor: detects when the clothing is dry. This provides optimum drying performance. No energy is well to noney and time. It also protects the clothes by not over drying and making them easier to iron.



Hand wash, this specific programme for delicate fabrics uses slower rotations of the drum to ensure the control of the drum to ensure the cont slower rotations of the drum to ensure the utmost care for clothing.



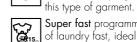
Jeans: a washing cycle which is kind to the colour and fabric of denim whilst minimising wrinkles.



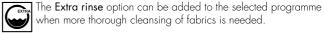
Mixed fabrics, this cycle is designed for lightly soiled laundry in a Mix mix of cottons and synthetics, or can be used just to refresh stored



Night: an ideal programme for those who want to take advantage of off-peak energy periods, this cycle is particular to the days. advantage of off-peak energy periods, this cycle is particularly quiet due to slower rotations of the drum. Duvet: Simple way to wash your duvet in a domestic washing machine. This programme provides an effective wash and spin for



Super fast programme: designed to wash small amounts Super fast programme: designed to wash small amounts of laundry fast, ideal for washing lightly soiled garments. Various Superfast programmes are available.



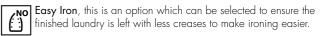
when more thorough cleansing of fabrics is needed. Shirts, a cycle to wash shirts in a short time with the utmost care, using a delicate spin for easy ironing



Gym, a cycle designed for washing lightly soiled garments, ie sports wear, this is a fast wash which is also kind to fabrics.



The wool cycles of the Smeg tumble dryer dry all of your woollen items with the gentlest treatment possible.

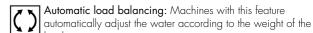




Refresh: This programme circulates room air through the clothing for 10 minutes. Odours that build up in clothes, stored for a long ime, will be removed



during washing and spinning phases.



Quality, Environmental and Occupational Health & Safety Management Systems

All Smeg factories are ISO9001, ISO14001 and OHSAS 18001 certified, ensuring that the highest standards of quality are continually maintained whilst actively responding to all environmental issues relating to manufacture. The materials and components used to produce smeg products undergo strict quality control testing, and care is taken to source recyclable materials wherever possible. These management systems enable Smeg to provide complete assurance that all products meet superior standards whilst respecting the environment. The workforce is not forgotten – the occupational health and safety assessment scheme promotes a safe and healthy working environment, aids legislative compliance and helps improve overall performance.







UNI EN ISO 9001

UNI EN ISO 14001

OHSAS 18001



This catalogue is printed entirely on FSC® (Forest Stewardship Council®) certified paper that has been produced with cellulose sourced from forests that are managed responsibly, in accordance with rigorous environmental, social, economic and cultural standards. http://www.fsc.org/

Whereas every effort has been made to ensure that the information and images contained in our literature are correct at time of going to print, this brochure should not be regarded as an infallible guide to current specification, nor does it constitute an offer for sale of any particular product.



www.smeguk.com

Smeg (UK) Limited

The Magna Building, Wyndyke Furlong, Abingdon, Oxfordshire, OX14 1DZ

Information line Tel. 0344 5579907

Trade EnquiriesTel 0344 5570070

Service & Spare Parts Tel. 0344 5579907