





Founded in 1948 by Vittorio Bertazzoni in Guastalla Italy, 70 plus years later SMEG is still family-owned and operated. Internationally recognized for the production of Italian-designed appliances born from the collaboration with world-famous architects; refined products that combine performance and style, intended for consumers who are attentive to design and its evolutions.

At the base of the SMEG philosophy there are two fundamental principles:

- 1. Technology with style. The most advanced technologies are hidden behind a distinctive aesthetic emblem of Italian design.
- 2. Not just products, creations. Products born from the collaboration with internationally renowned architects who combine technology with beauty in the making, designed to last over time.



SMEG USA's manufacturer's warranty included with all small appliances and housewares is good for one year from the date of purchase, and is only valid for appliances purchased within, and used exclusively within, the United States and Canada.

'50s Retro-Style 2-Slice Toaster



- A 2 Large bread slots with self-centering racks
- B Automatic pop-up when toasting time is up
- **c** 1 Independent control knob and start button
- Multi-functional interface: Reheat, Defrost and Bagel functions, plus 6 browning levels.
- E 1 Stainless steel crumb tray removable for easy cleaning





- A 2 Large bread slots with self-centering racks
- B Automatic pop-up when toasting time is up
- Longer centering racks than the 2-Slice Toaster
- 1 Stainless steel crumb tray removable for easy cleaning
- Multi-functional interface: Reheat, Defrost and Bagel functions, plus 6 browning levels
- F 1 Independent control knob and start button





Independent multi-functional interface allows you to use just two slots at a time, choosing different settings for each pair of slots, or toasting different types of bread in either side.



klf 05

'50s Retro-Style Mini-Kettle



Α	Manual opening with die-cast knob
B	Double wall: stainless steel inner body, painted plastic outer body
С	0.8L / 3 Cups capacity
D	Water level indicator
E	Stainless steel lever with "on/off" LED indicator



klf 03

'50s Retro-Style Standard Kettle



Α	Soft-opening lid
В	1.7L / 7 Cup capacity
С	Stainless steel body
D	Chromed handle
E	Water level indicator
F	Removable limescale filter
G	Auto shut-off at 212°F and safety auto shut-off when there's no water
H	360° Swiveling base with non-slip feet





всс 01

Fully-Automatic Coffee Machine



A	47-oz Removable water tank
B	7 Different coffee beverages
С	Adjustable dispenser
D	19-Bar pressure
E	Thermo-block heating system
F	Removable brewing unit
G	Adjustable stainless steel burr grinder
• • •	









^{BCC} Fully-Automatic O2 Coffee Machine





BCC02 shares the same characteristics as **BCC01**, but also features a steam wand.

A Steam wand for frothing milk

B Intuitive user interface with flat buttons for "One-Touch Beverages"





650s Retro-Style Espresso Machine



	Cup warmer
A 	Cop warmer
B	3 Buttons to select each function
С	Steam wand for cappuccino and other beverages
D	Professional stainless steel filter holder: 3 stainless steel filters included
E	Removable stainless steel cup tray

MAIN CONTROLS

- ∂ One-cup coffee button
- کی ۔ Two-cup coffee button
- 🖑 Steam button / descale button
- Steam knob



INSTALLATION SETTINGS

Coffee quantity

Coffee temperature (low, medium, high)

Water hardness (soft, medium, high)

Automaticstand-by(9mins,30mins,3hours)













dcf 02

'50s Retro-Style Drip Coffee Machine



A	47-oz Capacity water tank
B	Reusable coffee filter with handle, easy to use and clean
С	User-friendly control panel
D	Digital timer AM/PM format on LED display
E	42-oz glass carafe with chromed handle and lid
F	Keep-warm plate to keep your coffee warm for up to 60 minutes after brewing



'50s Retro-Style Coffee Grinder



CGF

30 grinding steps in 3 main segments

FINE for moka and espresso

MEDIUM for drip-filter coffee

COARSE for French press

- A Conical stainless steel burr grinder
 B 12.3-oz Tritan[™] bean hopper, with Twist & Lock System
 C 30 Grinding steps in 3 main segments: fine, medium, and coarse
 D Backlit Knob with 8 pre-set functions + Manual Function
 E Safety switch-off when bean hopper is removed
 F Integrated anti-static system
 G 5.3-oz Tritan[™] coffee powder container
- H Die-cast powder-coated housing with removable stainless steel magnetic plate



Knob with 8 pre-set functions + manual function

- 1 & 2 for fine grinding
- 2 12 for medium & coarse grinding
- M for the grinding level you want









^{MFF} '50s Retro-StyleMilk Frother



Α	6 Pre-set + manual functions and backlit "Start/Stop" button
B	Induction heating system with automatic switch-off
C	Lid with integrated measuring cup, and ateral flat handles for safety lid opening
D	Integrated measuring, removable and dishwasher-safe
E	Notched whisk for Hot/Cold Froth or Chocolate Functions
F	Flat whisk for hot milk





TWO WHISKS INCLUDED

(1 notched, 1 flat) *Please note, the 2 whisks shouldn't be used simultaneously.



нвғ () [

'50s Retro-Style Hand Blender



A Speed control: By rotating it clockwise, the speed will increase, by rotating it anti-clockwise, the speed of the blades will decrease

- B Hold the Turbo button for maximum speed
- C To remove the blending arm for storage, or to attach the optional accessories to the body, twist anticlockwise

FUNCTIONS

Variable-speed knob

ON/OFF button

Turbo function

TECHNICAL CHARACTERISTICS

Ergonomic and anti-slip handle

Cable tie included

Stainless steel blending arm

Stainless steel blades









'50s Retro-Style Hand Blender with Accessories





'50s Retro-Style Blender



FUNCTIONS

4 Speeds

3 Preset programs: Smoothie, Ice Crush, Pulse

- A Pulse To increase the speed at any level
 B Pre-set function: Smoothie: It blends
- at precise intervals with different speeds

Ice-crush: It blends at precise intervals

TECHNICAL CHARACTERISTICS

1.5-liter / 48-ounce / BPA-free jug

Transparent lid with measuring cup

Stainless steel detachable blades

Overload motor protection

Smooth Start Function

Anti-slip feet

Power: 600W



cjf

'50s Retro-Style Citrus Juicer






'50s Retro-Style Stand Mixer

SMF ()2







'50s Retro-Style Full-Color Stand Mixer



Same features and accessories as the SMF02, plus the flex-edge beater.



SMFB02





Flex-Edge Beater Dough Hook SMDH01

Flat Beater



SMFB01

Wire Whisk SMWW02

Stainless Steel Bowl 5 qt / 4.8L SMB401

Pouring Shield SMPS01



hmf

'50s Retro-Style Hand Mixer



A Backlit LED display with speed and time indicators
B Ergonomic and anti-slip handle
C Quick-release beater with trigger
D 220W motor with smooth-start system
Swivel cord for maximum comfort during use

PRODUCT HIGHLIGHTS

9-speed selection and TURBO function

Included accessories: 2 balloon whisks, 2 beaters, 2 dough hooks, accessory bag




(50s Retro-Style7-Piece Knife Block



Anti-slip grip underside

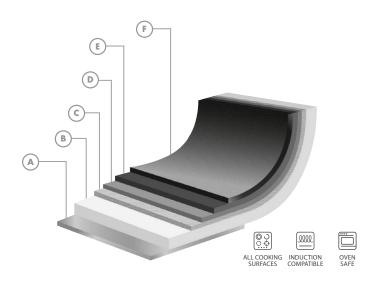


A cookware collection designed to perform as well as it looks.





Cookware Collection







- A Stainless steel external bottom
- **B** Aluminum body
- C Sand blasting layer to fix the non-stick coating
- D Primer coating
- E Non-stick layer with ceramic particles
- F Upper non-stick layer

Cookware Collection



CKFF2401		FRYING PAN 24 cm	9 1/2″
CKFF2601	1	FRYING PAN	10″
CIGITZOOT		26 cm	
CKFF2801		FRYING PAN	11″
CIGITZOOT		28 cm	
CKFF3001		FRYING PAN	12″
CKFF3001		30 cm	12
CKFW3001		WOK	12″
CKI # 3001		30 cm	12
	_	DEEP PAN 28 cm	
CKFD2811		and GLASS LID	11″
CKFC2411	Ť	CASSEROLE DISH 24 cm and GLASS LID	9 1/2″
CKFC2611	Ū	CASSEROLE DISH 26 cm and GLASS LID	10″
CKFS2011	Ē	SAUCEPAN 20 cm and GLASS LID	8″